

AGENDA

Date: <u>January 13, 2021</u>

A. MOMENT OF SILENCE

B. CONSENT AGENDA

1. Approval of Minutes

Regular meeting of December 10, 2020

2. Approval of Refunds of Contributions for the Month of December 2020

1

- **3.** Approval of Activity in the Deferred Retirement Option Plan (DROP) for January 2021
- 4. Approval of Estate Settlements
- 5. Approval of Survivor Benefits
- 6. Approval of Service Retirements
- 7. Approval of Alternate Payee Benefits
- 8. Approval of Payment of Military Leave Contributions

C. DISCUSSION AND POSSIBLE ACTION REGARDING ITEMS FOR INDIVIDUAL CONSIDERATION

1. Chairman's Discussion Items

Formation of small independent study group to explore ways to enhance DPFP funding status

- 2. 87th Legislative Session Preview
- 3. Staff Retirement Plan

2 of 5

4. Monthly Contribution Report

5. Board approval of Trustee education and travel

- **a.** Future Education and Business-related Travel
- **b.** Future Investment-related Travel
- 6. Actuarial Services
- 7. Legislative Services
- 8. Portfolio Update
- 9. Investment Advisory Committee
 - a. Report on Investment Advisory Committee
 - **b.** Investment Advisory Committee Meetings

10. Global Equity Structure and Passive Investment Manager

11. Private Asset Cash Flow Projection Update

Portions of the discussion under this topic may be closed to the public under the terms of Section 551.072 of the Texas Government Code

12. Real Estate Overview

Portions of the discussion under this topic may be closed to the public under the terms of Section 551.072 of the Texas Government Code

13. Lone Star Investment Advisors Update

Portions of the discussion under this topic may be closed to the public under the terms of Section 551.071 of the Texas Government Code.

14. Legal issues - In accordance with Section 551.071 of the Texas Government Code, the Board will meet in executive session to seek and receive the advice of its attorneys about pending or contemplated litigation or any other legal matter in which the duty of the attorneys to DPFP and the Board under the Texas Disciplinary Rules of Professional Conduct clearly conflicts with Texas Open Meeting laws.

15. Executive Director 2021 Objectives

Portions of the discussion under this topic may be closed to the public under the terms of Section 551.074 of the Texas Government Code.

D. BRIEFING ITEMS

1. Public Comment

2. Executive Director's report

- **a.** Associations' newsletters
 - NCPERS Monitor (December 2020)
 - NCPERS Monitor (January 2021)
- **b.** Open Records
- c. Operational Response to COVID-19
- d. Peer Compensation Review Status

The term "possible action" in the wording of any Agenda item contained herein serves as notice that the Board may, as permitted by the Texas Government Code, Section 551, in its discretion, dispose of any item by any action in the following non-exclusive list: approval, deferral, table, take no action, and receive and file. At the discretion of the Board, items on this agenda may be considered at times other than in the order indicated in this agenda.

At any point during the consideration of the above items, the Board may go into Closed Executive Session as per Texas Government Code, Section 551.071 for consultation with attorneys, Section 551.072 for real estate matters, Section 551.074 for personnel matters, and Section 551.078 for review of medical records.

5 of 5



ITEM A

MOMENT OF SILENCE

In memory of our Members and Pensioners who recently passed away

NAME	ACTIVE/ RETIRED	DEPARTMENT	DATE OF DEATH
Royce L. Bonsal	Retired	Fire	Nov. 24, 2020
Grady L. Foster	Retired	Fire	Nov. 24, 2020
Donald H. Milliken	Retired	Police	Nov. 29, 2020
S. J. O'Briant	Retired	Fire	Dec. 7, 2020
Gordon C. Johnson	Retired	Fire	Dec. 9, 2020
Gonzalo Gonzales	Retired	Police	Dec. 13, 2020
Norma J. Holland	Retired	Police	Dec. 13, 2020
Zachary N. Belton	Retired	Police	Dec. 16, 2020
Cecil W. Ledbetter	Retired	Fire	Dec. 17, 2020
Shirley A. Gray	Retired	Police	Dec. 20, 2020
Holley M. Ashcraft	Retired	Police	Dec. 25, 2020
F. G. Irwin	Retired	Fire	Dec. 27, 2020

Regular Board Meeting – Thursday, January 14, 2021

Dallas Police and Fire Pension System Thursday, December 10, 2020 8:30 a.m. Via telephone conference

Regular meeting, Nicholas A. Merrick, Vice Chairman, presiding:

ROLL CALL

Board Members

Present at 8:32 a.m.	William F. Quinn, Nicholas A. Merrick, Armando Garza, Michael Brown, Robert B. French, Gilbert A. Garcia, Kenneth Haben, Tina Hernandez Patterson, Steve Idoux, Mark Malveaux, Allen R. Vaught
Absent:	None
<u>Staff</u>	Kelly Gottschalk, Josh Mond, Kent Custer, Brenda Barnes, John Holt, Damion Hervey, Cynthia Thomas, Ryan Wagner, Greg Irlbeck, Michael Yan, Milissa Romero
<u>Others</u>	Scott Freeman, Rachel Pierson, Leandro Festino, Aaron Lally, Bryce Brunsting, Todd Rosa * * * * * * * *

The meeting was called to order and recessed at 8:32 a.m.

* * * * * * * *

A. MOMENT OF SILENCE

The Board observed a moment of silence in memory of active police officer Bronc McCoy, retired police officers Robert A. Furr, Frank S. Williams, and retired firefighters Roy W. Cobb, Michael R. Wilson, Robert H. Pflughoft, H. D. Tharp, Thomas E. Massey.

No motion was made.

* * * * * * * *

B. CONSENT AGENDA

1. Approval of Minutes

- **a.** Required Public Meeting of November 12, 2020
- **b.** Regular Meeting of November 12, 2020

- 2. Approval of Refunds of Contributions for the Month of November 2020
- 3. Approval of Survivor Benefits
- 4. Approval of Service Retirements
- 5. Approval of Alternate Payee Benefits
- 6. Approval of Payment of Military Leave Contributions
- 7. Approval of Payment of Previously Withdrawn Contributions

After discussion, Mr. Garza made a motion to approve the minutes of the Required Public Meeting and the Regular Meeting of November 12, 2020. Ms. Hernandez Patterson seconded the motion, which was unanimously approved by the Board.

After discussion, Mr. Quinn made a motion to approve the remaining items on the Consent Agenda, subject to the final approval of the staff. Mr. Vaught seconded the motion, which was unanimously approved by the Board.

* * * * * * * *

C. DISCUSSION AND POSSIBLE ACTION REGARDING ITEMS FOR INDIVIDUAL CONSIDERATION

1. Report on Audit Committee

The Audit Committee met with representatives of BDO on December 8, 2020. The Committee Chair commented on Committee observations and advice.

No motion was made.

* * * * * * * *

2. 2019 Financial Audit

Representatives from BDO, DPFP's independent audit firm, discussed the results of their audit for the year ended December 31, 2019.

After discussion, Mr. Quinn made a motion to approve issuance of the 2019 audit report, subject to final review and approval by BDO and the Executive Director. Mr. Garcia seconded the motion, which was unanimously approved by the Board.

* * * * * * * * * * 2 of 8

3. 2019 Comprehensive Annual Financial Report

Staff presented a draft of the 2019 Comprehensive Annual Financial Report.

After discussion, Ms. Hernandez Patterson made a motion to authorize the Executive Director to issue the 2019 Comprehensive Annual Financial Report upon finalization. Mr. Garcia seconded the motion, which was unanimously approved by the Board.

* * * * * * * *

4. Chairman's Discussion Items

2021 Board Calendar

The Board discussed the 2021 Board meeting calendar schedule.

No motion was made.

* * * * * * *

5. Communication Plan

During the November 2020 Board meeting the Board directed the Executive Director to develop a communication plan related to funding issues. A preliminary discussion document was received from the firm FleishmanHillard. Staff received further direction from the Board on the focus, scope, and goal of the communication plan.

No motion was made.

* * * * * * * *

6. Monthly Contribution Report

The Executive Director reviewed the Monthly Contribution Report.

No motion was made.

* * * * * * * *

7. Board approval of Trustee education and travel

- a. Future Education and Business-related Travel
- **b.** Future Investment-related Travel

The Board and staff discussed future Trustee education. There was no future Trustee business-related travel or investment-related travel scheduled.

After discussion, Mr. Merrick made a motion to approved Mr. Haben's request to attend the TEXPERS Annual Conference. Mr. Garcia seconded the motion, which was unanimously approved by the Board.

* * * * * * * *

8. Report on Professional Services Provider Meetings

The Committee Chair reported that the Professional Services Committee had two phone meetings with Jeff Williams and Caitlin Grice of Segal, DPFP's actuary and Chuck Campbell of Jackson Walker LLP, DPFP's outside legal counsel. The Committee Chair reported that no issues of concern were raised by Jeff Williams, Caitlin Grice, or Chuck Campbell and that they were very complimentary of staff.

No motion was made.

* * * * * * * *

9. Staff Retirement Plan

The retirement plan for the DPFP staff is a 401(a) defined contribution plan. DPFP employees do not contribute to any retirement system where they are entitled to an annuity upon retirement. Without some form of an annuity, employees are at risk of not having a secure retirement.

Recently, Staff approached the Texas Municipal Retirement System (TMRS) about possible revisions to the TMRS statute to allow DPFP staff to join the TMRS plan. TMRS has indicated they would be amenable to such plan revisions.

The Board postponed the Staff Retirement Plan discussion to the January 2021 Board meeting. The Board directed staff to develop a memorandum to address issues regarding a staff defined benefit retirement plan and to engage some Trustees for feedback.

No motion was made.

* * * * * * * *

4 of 8

10. Portfolio Update

Investment staff briefed the Board on recent events and current developments with respect to the investment portfolio.

No motion was made.

* * * * * * * *

11. Investment Advisory Committee Reappointments

The Investment Policy stipulates that members of the Investment Advisory Committee shall serve two-year terms (Sec. 5.B.1.e). The Investment Advisory Committee terms for Gilbert Garcia, Scott Freeman, and Robert Jones expire in December 2020. Each member is willing to continue serving on the Committee.

| | | | Proposed |
|-----------------|---------------------|------------|------------|
| Position | Name | Appointed | Expiration |
| Board Member #1 | Gilbert Garcia | 09/13/2018 | 12/31/2022 |
| Board Member #2 | Michael Brown | 11/12/2020 | 12/31/2022 |
| Board Member #3 | Ken Haben | 11/12/2020 | 12/31/2022 |
| External #1 | Scott Freeman | 09/13/2018 | 12/31/2022 |
| External #2 | Robert Jones | 01/10/2019 | 12/31/2022 |
| External #3 | Rakesh Dahiya | 07/09/2020 | 12/31/2021 |
| External #4 | William Velasco, II | 070/9/2020 | 12/31/2021 |

After discussion, Mr. Garza made a motion to reappoint Gilbert Garcia, Scott Freeman, and Robert Jones to serve on the Investment Advisory Committee for two-year terms ending 12/31/22. Mr. Idoux seconded the motion, which was unanimously approved by the Board.

* * * * * * * *

12. Global Equity Structure

Staff and Meketa evaluated potential improvements to the structure of the Global Equity portfolio. A proposed structure that includes introduction of a small cap component and a passive global equity component was presented.

No motion was made.

* * * * * * * *

13. Third Quarter 2020 Investment Performance Analysis and Second Quarter 2020 Private Markets & Real Assets Review

Leandro Festino, Managing Principal and Aaron Lally, Principal of the Meketa Investment Group and Investment Staff reviewed investment performance.

No motion was made.

* * * * * * * *

14. Hearthstone Spring Valley Sale

The Board went into closed executive session at 11:08 a.m.

The meeting was reopened at 11:53 a.m.

After discussion, Mr. Quinn made a motion to approve the sale of Spring Valley and Harris Creek. Mr. Haben seconded the motion, which was unanimously approved by the Board.

* * * * * * * *

15. Lone Star Investment Advisors Update

Investment staff updated the Board on recent performance, operational, and administrative developments with respect to DPFP investments in funds managed by Lone Star Investment Advisors.

The Board went into closed executive session at 11:08 a.m.

The meeting was reopened at 11:53 a.m.

No motion was made.

* * * * * * * *

16. Legal issues - In accordance with Section 551.071 of the Texas Government Code, the Board will meet in executive session to seek and receive the advice of its attorneys about pending or contemplated litigation or any other legal matter in which the duty of the attorneys to DPFP and the Board under the Texas Disciplinary Rules of Professional Conduct clearly conflicts with Texas Open Meeting laws.

The Board went into closed executive session at 11:08 a.m.

The meeting was reopened at 11:53 a.m.

No motion was made.

* * * * * *

6 of 8

17. Closed Session - Board serving as Medical Committee

- **a.** Application for death benefits for disabled child
- **b.** Disability application 2020-2
- **c.** Disability application 2020-3

The Board went into closed executive session at 11:08 a.m.

The meeting was reopened at 11:53 a.m.

- **a.** After discussion, Mr. Vaught made a motion to grant survivor benefits under the provisions of Article 6243a-1, Section 6.06(o-2) with the requirement that employment and marital status eligibility be confirmed annually by the submittal of a copy of an income tax return until age 65. Mr. Idoux seconded the motion, which was unanimously approved by the Board.
- **b.** After discussion, Mr. Haben made a motion to deny the On-Duty Disability Application 2020-2. Mr. Garza seconded the motion, which was unanimously approved by the Board.
- **c.** After discussion, Mr. Haben made a motion to deny the On-Duty Disability Application 2020-3. Mr. Garza seconded the motion, which was unanimously approved by the Board.

* * * * * * * *

18. Executive Director Performance Evaluation

The Board went into closed executive session at 11:08 a.m.

The meeting was reopened at 11:53 a.m.

After discussion, Mr. Quinn made a motion to approve an increase of \$10,000 in the Executive Director's salary. Ms. Hernandez Patterson seconded the motion, which was approved by the following vote:

For: Mr. Quinn, Mr. Merrick, Mr. Garza, Mr. Brown, Mr. Haben, Ms. Hernandez Patterson, Mr. Garcia, Mr. Idoux, Mr. Malveaux, Mr. Vaught Opposed: Mr. French

* * * * * * * *

7 of 8

D. BRIEFING ITEMS

1. Public Comments

Prior to commencing items for Board discussion and deliberation, the Board received public comments during the open forum.

* * * * * * * *

2. Executive Director's report

- **a.** Associations' newsletters
 - NCPERS Monitor (December 2020)
 - NCPERS PERSist (Fall 2020)
 - TEXPERS Pension Observer
 - https://online.anyflip.com/mxfu/alie/mobile/index.html
- **b.** Open Records
- c. Operational Response to COVID-19

The Executive Director's report was presented.

* * * * * * * *

Ms. Gottschalk stated that there was no further business to come before the Board. On a motion by Mr. Quinn and a second by Mr. Garza, the meeting was adjourned at 11:58 a.m.

William F. Quinn Chairman

ATTEST:

Kelly Gottschalk Secretary



DISCUSSION SHEET

ITEM #C1

Topic: Chairman's Discussion Item

Formation of small independent study group to explore ways to enhance DPFP funding status

Discussion: The Chairman will brief the Board on this item.

Regular Board Meeting – Thursday, January 14, 2021



DISCUSSION SHEET

ITEM #C2

| Topic: 8' | ^{7th} Legislative Session Preview |
|-----------|--|
|-----------|--|

Attendees:Neal T. "Buddy" Jones, Hillco Partners
Clint Smith, Hillco Partners
Eddie Solis, Hillco Partners

Discussion: Representatives from HillCo Partners, DPFP's legislative consultants, will be present to discuss the upcoming legislative session.

Regular Board Meeting – Thursday, January 14, 2021

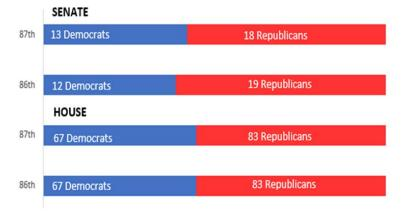


87th Legislative Update

DPFPS Board Meeting January 2021

87th Legislative Landscape

- The 87th Legislative session will be dominated by three issues:
 - COVID
 - Appropriations/Budget
 - Redistricting
- House Transition
 - New Speaker
 - New House Committees
- Senate, Not Much Transition
 - Possibly new voting threshold for bringing senate bills to floor



Balance of power in the Legislature

COVID Impact on Legislative Session



- Flow of legislation will Likely Be Limited/Hindered by Protocols
 - Legislation heard could also be limited due to redistricting debate
- House and Senate Established Protocols for:
 - Legislative Process
 - Hearings
 - Testimony
 - Floor Debate
 - Access to Capitol
 - For Legislators
 - For Legislative Staff
 - For General Public

Landscape for Local Retirement Plans



- General Landscape for Pensions
 - Legislators will likely focus on financial health of state systems (ERS/TRS)
- Pension Review Board Recommendations Presented to Legislature
 - FSRP (funding soundness restoration plans) Proposals
 - Sponsoring entity involvement in funding policy
 - Further transparency of investments
- Municipal Funding Issues
 - Minimal state funding goes to Texas cities
 - Measures to keep cities from imposing measures, such as "defunding" police
 - Proposed measures freeze tax revenue if a city defunds police

House Pensions, Investments and Financial Services Interim Report, Pension Recommendations:



- Evaluate the need for outside analysis of public pension systems to fulfill the requirements of SB 322.
- Explore ways to grant the PRB enforcement capabilities to step in when public pension plans become detrimental to their members.
- Explicitly prohibit rolling amortization periods.
- Evaluate methods for ensuring that all public pension plans maintain a maximum of a 30-year amortization period.
- Require that sponsors are tied to the funding policy requirement.

Timing of 87th Session

- Convened on January 12, 2021
- Bill Filing Deadline is March 12, 2021
- Legislature Likely to Receive Census Date by April
- Adjourn May 31, 2021
 - Likely see a special called session for Congressional redistricting







Buddy Jones, Clint Smith & Eddie Solis



DISCUSSION SHEET

ITEM #C3

Topic: Staff Retirement Plan

Discussion: The retirement plan for the DPFP staff is a 401(a) defined contribution plan. DPFP and the employee contribute 12% and 6.5% of compensation, respectively, to the plan on a bi-weekly basis. DPFP employees do not contribute to any retirement system where they are entitled to an annuity upon retirement. Without some form of an annuity, employees are at risk of not having a secure retirement. As providing secure retirements is the goal of DPFP, this would appear to be a reasonable goal to achieve for DPFP employees as well.

> In May and June of 2019, staff presented a possible staff defined benefit plan where the staff plan would join the group trust for the regular and supplemental plans. The Board indicated it would not approve such a plan and directed the Executive Director to seek an alternative plan.

> Recently, Staff approached the Texas Municipal Retirement System (TMRS) about possible revisions to the TMRS statute to allow DPFP staff to join the TMRS plan. TMRS has indicated they would be amenable to such plan revisions. The TMRS plan is a hybrid cash balance plan that provides for the choice of an annuity upon an employee's retirement. The contribution levels

Regular Board Meeting – Thursday, January 14, 2021

|--|

ITEM #C4 (continued)

both for employee and employer would be similar under the TMRS plan to the levels under the current DPFP 401(a) plan.

This item was discussed at the December 2020 Board meeting and the Board requested additional information for further consideration.

Recommendation: Authorize staff to facilitate necessary legislative changes to allow DPFP employees join the TMRS plan.

Regular Board Meeting – Thursday, January 14, 2021



DPFP Staff Retirement

January 14, 2021

Agenda

- Goal
- History
- Solutions Considered
- Texas Municipal Employee System
- Contribution Comparison



Goal

- The goal is to provide some level of retirement security for staff that have spent their careers working to support the retirement of DPFP members.
- DPFP employees are not in Social Security and therefore it will not provide a monthly benefit for their working years at DPFP.
- The current defined contribution plan does not guarantee a lifetime stream of payments at any level.



History

- DPFP staff separated from the City as "independent staff" in 2000.
- Recommendations from Campbell Consulting Group study (Study) were adopted by the Board.
- Prior to the split, DPFP staff were part of the Dallas Employees Retirement System (ERF) and did not participate in Social Security.
- However, about 50% of the staff, including the Executive Director and General Counsel elected to continue as "City Employees" until they had enough service to retire under the ERF plan. The last employee met their retirement eligibility in 2010. After earning their full ERF retirement these employees were made DPFP staff members and began receiving contributions to their DPFP Defined Contribution (DC) Plan.
- All new employees were required be in the DPFP staff Defined Contribution Plan.



History: Recommended DC Structure

Relevant recommendations from the Study:

- "The plan would provide for employee and System pre-tax contributions that are the same, as a percentage of employee compensation, as the employee and employer contributions made from time to time to the City of Dallas Employees' Retirement Fund ("ERF"). (Staff Implementation Plan.pdf page 97/192)
 - The current combined rate for DPFP staff is 18.5% while the ERF combined rate is 36%.
- "Separate Accounts would be created for each employee, in that regard similar to those existing for the System's DROP participants, except that each account's actual share of the earnings, rather than an assumed rate of earning, would be allocated to the account." (Staff Implementation Plan.pdf page 98/192)



Solutions Considered

- DPFP Combined Plan requires legislative change and would likely be met with resistance from DPFP members. Additionally, the mechanics of adding staff would be extremely difficult.
- ERF requires that either DPFP staff become City employees or the ERF plan be changed which would require City support and a vote of the citizens of Dallas.
 - Neither option appears viable
- DPFP Staff Defined Benefit Plan on an actuarial basis this option is viable, but no cost-effective solution could be found to invest the pool of assets and some DPFP members didn't want the Staff to have a plan that may have been perceived as being better than their plan either in the funded level or the benefits.
- Texas Municipal Retirement System (TMRS) requires a simple legislative change.



Recommended Option - TMRS

- Although legislation is required, it is a simple change to the TMRS statute and TMRS is supportive.
- TMRS is a cash balanced plan and is similar to the staff DC plan with two important modifications:
 - Staff balances earn interest at a rate set by law instead of balances being subject to the investment choices of the individual staff member and market risks.
 - At retirement, the payout of the balance is converted to a life-time stream of payments based on the options selected by the staff member.



TMRS Retirement Plan

The following slides are copies of various provisions of the TMRS retirement plan taken from the current TMRS Member Benefit Guide.



TMRS Benefit - (TMRS Member Benefits Guide)

- "The amount of your monthly retirement benefit is based on:
 - Your total member deposits plus interest
 - City matching funds and other credits granted
 - Your remaining life expectancy at retirement
 - Your beneficiary's life expectancy (if you select a payment option that pays a lifetime benefit to a survivor)
 - The future interest rate assumption as set by law
 - The TMRS monthly payment plan you choose
 - Whether you choose to take a Partial Lump Sum Distribution"



TMRS Interest - (TMRS Member Benefits Guide)

"Interest on Member Deposits Interest on your TMRS member account is credited once each year on December 31. Interest is calculated on the balance in your account as of January 1 of that calendar year. For example, interest on your account for the year 2019 will be credited on December 31, 2019, and is calculated on your balance at the beginning of the year, January 1, 2019. Due to a law passed in 2010, all member accounts are guaranteed a minimum 5% interest credit annually."

 Note that the interest crediting rate in the TMRS plan is similar to the assumed rate of return in a defined benefit plan. As the interest crediting rate increases for TMRS, a monthly benefit on retirement would also increase over time. With a defined benefit plan, the higher the assumed rate of return, the higher the monthly benefit that can be paid with actuarial soundness. The TMRS crediting rate of 5% results in a more modest benefit than that under the DPFP plan with a 7% assumed rate of return.



TMRS Retirement - (TMRS Member Benefits Guide)

- "In most TMRS cities, you can retire when you have at least 5 years of service credit (10 years in a few cities) and are at least age 60."
- "You may also retire at any age if you have 20 or 25 years of service credit, depending on the plan chosen by your city."
- "At retirement, you will choose a monthly payment option to receive your benefit. All options pay you a monthly benefit for the rest of your life. Besides the Retiree Life Only benefit, six payment options are available that can provide payments to your beneficiary if you die."



Contributions

TMRS

- Employee: 5%, 6% or 7%
- City: 1x, 1.5x or 2x
- DPFP DC contributions
 - Employee: 6.5%
 - DPFP: 12% or ~1.85x
- The TMRS options do not offer an exact match of 18.5% combined rate so the total cost for DPFP and benefit for the employee will either be more or less than then current rates. Instead of 18.5% the options allow for 18% or 21%.



Contribution Rate Comparison

| | TMRS | 6 Contribut | ion Optior | IS |
|---------------------------------|------|-------------|-------------|-------------|
| | - | Employee | Contribut | ion Options |
| DPFP
Contribution
Options | | 5% | 6% | 7% |
| PFP
ibut
tior | 1 | 5% | 6% | 7% |
| DPFP
Intributic
Options | 1.5 | 8% | 9% | 11% |
| S | 2 | 10% | 12% | 14% |
| | | | | |
| | | Combined | l Contribut | ion Options |
| | | 5% | 6% | 7% |
| | 1 | 10% | 12% | 14% |
| | 1.5 | 13% | 15% | 18% |
| | 2 | 15% | 18% | 21% |

- DPFP Current DC:
 - Employee: 6.5%
 - DPFP: 12%
 - Combined: 18.5%
- The TMRS options allow for either 0.5% less from employees going into their retirement or 0.5% more from employees plus 2% more from DPFP into the staff retirement accounts. The additional 2% for DPFP is approximately \$58k based on the 2020 budgeted salaries.



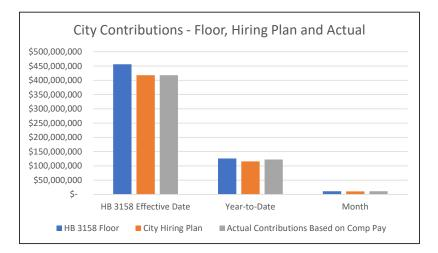


ITEM #C4

Topic:Monthly Contribution Report

Discussion: Staff will review the Monthly Contribution Report.

Contribution Tracking Summary - January 2021 (November 2020 Data)



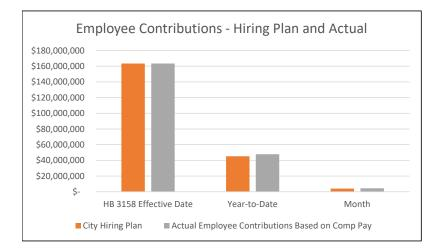
Actual Comp Pay was 100% of the Hiring Plan estimate since the effective date of HB 3158.

In the most recent month Actual Comp Pay was 109% of the Hiring Plan estimate and 100% of the Floor amount.

The Hiring Plan Comp Pay estimate increased by 3.39% in 2020. The Floor increased by 2.75%.

Through 2024 the HB 3158 Floor is in place so there is no City Contribution shortfall.

The combined actual hiring was 30 higher than the Hiring Plan for the pay period ending December 8, 2020. Fire was over the estimate by 78 fire fighters and Police under by 48 officers.



Employee contributions exceeded the Hiring Plan estimate for the month and the year.

There is no Floor on employee contributions.

Contribution Summary Data

| Nov-20 | Number of Pay
Periods Beginning
in the Month | | 3 3158 Floor | Ci | ity Hiring Plan |
Actual
ontributions
ed on Comp Pay | Additional
ontributions to
Meet Floor
Minimum | Comp Pay
Contributions as a %
of Floor
Contributions | Comp Pay
Contributions as
a % of Hiring Plan
Contributions |
|--|--|----------------|-------------------|----|-----------------|--|--|---|---|
| Month | 2 | \$ | 11,448,000 | \$ | 10,509,231 | \$
11,440,344 | \$
7,656 | 100% | 109% |
| Year-to-Date | | \$ | 125,928,000 | \$ | 115,601,538 | \$
122,517,502 | \$
3,421,219 | 97% | 106% |
| HB 3158 Effective Date | | \$ | 456,275,000 | \$ | 417,741,923 | \$
417,574,710 | \$
38,711,011 | 92% | 100% |
| HB 3158 Effective Date
Due to the Floor through .
Does not include the flat \$
Does not include Supplem | 13 million annual City | ılativ
Cont | ve shortfall in (| | Contributions | \$
417,574,710 | \$
38,711,011 | 92% | |

| Nov-20 | Number of Pay
Periods Beginning
in the Month | | y Hiring Plan | C | tual Employee
Contributions
ased on Comp
Pay | Shor | al Contribution
tfall Compared
9 Hiring Plan | Actuarial
Valuation
Contribution
Assumption | Actual Contributions
as a % of Hiring Plan
Contributions | Actual
Contributions as
a % of Actuarial
Val Assumption |
|-----------------------------|--|------|---------------|-------|---|------|--|--|--|--|
| Month | 2 | \$ | 4,112,308 | \$ | 4,460,312 | \$ | 348,004 | \$
4,112,308 | 108% | 108% |
| Year-to-Date | | \$ | 45,235,385 | \$ | 47,886,980 | \$ | 2,651,596 | \$
45,235,388 | 106% | 106% |
| HB 3158 Effective Date | | \$ | 163,464,231 | \$ | 163,356,061 | \$ | (108,170) | \$
158,355,026 | 100% | 103% |
| Potential Earnings Loss fro | om the Shortfall based | on A | ssumed Rate | of Re | eturn | \$ | (532,644) | | | |

Reference Information

| | IB 3158 Bi-
eekly Floor | - | ' Hiring Plan-
Bi-weekly | HB 3158 Floor
ompared to the
Hiring Plan | Hiring Plan as a %
of the Floor | % Increase/
(decrease) in the
Floor | % Increase/
(decrease) in the
Hiring Plan |
|------|----------------------------|----|-----------------------------|--|------------------------------------|---|---|
| 2017 | \$
5,173,000 | \$ | 4,936,154 | \$
236,846 | 95% | | |
| 2018 | \$
5,344,000 | \$ | 4,830,000 | \$
514,000 | 90% | 3.31% | -2.15% |
| 2019 | \$
5,571,000 | \$ | 5,082,115 | \$
488,885 | 91% | 4.25% | 5.22% |
| 2020 | \$
5,724,000 | \$ | 5,254,615 | \$
469,385 | 92% | 2.75% | 3.39% |
| 2021 | \$
5,882,000 | \$ | 5,413,846 | \$
468,154 | 92% | 2.76% | 3.03% |
| 2022 | \$
6,043,000 | \$ | 5,599,615 | \$
443,385 | 93% | 2.74% | 3.43% |
| 2023 | \$
5,812,000 | \$ | 5,811,923 | \$
77 | 100% | -3.82% | 3.79% |
| 2024 | \$
6,024,000 | \$ | 6,024,231 | \$
(231) | 100% | 3.65% | 3.65% |

| Employee Contributions: Ci | ty Hiring Plan and A | \ctua | rial Val. Conv | erte | ed to Bi-weekly C | ontributions |
|----------------------------|----------------------|-------|---|------|--|---|
| | | Con | y Hiring Plan
verted to Bi-
weekly
Employee
ntributions | Co | uarial Valuation
Assumption
onverted to Bi-
eekly Employee
contributions | Actuarial Valuation
as a % of Hiring
Plan |
| 2017 | | \$ | 1,931,538 | \$ | 1,931,538 | 100% |
| 2018 | | \$ | 1,890,000 | \$ | 1,796,729 | 95% |
| 2019 | | \$ | 1,988,654 | \$ | 1,885,417 | 95% |
| 2020 | | \$ | 2,056,154 | \$ | 2,056,154 | 100% |
| 2021 | | \$ | 2,118,462 | \$ | 2,118,462 | 100% |
| 2022 | | \$ | 2,191,154 | \$ | 2,191,154 | 100% |
| 2023 | | \$ | 2,274,231 | \$ | 2,274,231 | 100% |
| 2024 | | \$ | 2,357,308 | \$ | 2,357,308 | 100% |

The information on this page is for reference. The only numbers on this page that may change before 2025 are the Actuarial Valuation Employee Contributions Assumptions for the years 2020-2024 and the associated percentage.

Reference Information - Actuarial Valuation and GASB 67/68 Contribution Assumptions

Actuarial Assumptions Used in the Most Recent Actuarial Valuation - These assumptions will be reevaluated annually & may change.

City Contributions are based on the Floor through 2024, the Hiring Plan from 2025 to 2037, after 2037 an annual growth rate of 2.75% is assumed Employee Contributions for 2018 are based on the 2017 actual employee contributions inflated by the growth rate of 2.75% and the Hiring Plan for subsequent years until 2038, when the 2037 Hiring Plan is increased by the 2.75 growth rate for the next 10 years

Actuarial/GASB Contribution Assumption Changes Since the Passage of HB 3158

| | | Actuarial
Valuation | GASB 67/68 | | |
|---|----|------------------------|------------|--|--|
| YE 2017 (1/1/2018 Valuation) | | | | | |
| 2018 Employee Contributions Assumption -
based on 2017 actual plus growth rate not the
Hiring Plan Payroll | \$ | (2,425,047) | * | | |
| 2019 Estimate (1/1/2019 Valuation) | | | | | |
| 2019 Employee Contribution Assumption | \$ | 9,278 | * | | |
| *90% of Hiring Plan was used for the Cash Flow Projection for future years in the 12/31/2017 GASB 67/68 calculation. At 12-31-17, 12-31-18 and 12-31-2019 this did not impact the pension liability or the funded percentage. | | | | | |

The information on this page is for reference. It is intended to document contribution related assumptions used to prepare the Actuarial Valuation and changes to those assumptions over time, including the dollar impact of the changes. Contribution changes impacting the GASB 67/68 liability will also be included.

| | | Computation Pay | / | N | umber of Employees | |
|------|----------------|-----------------|-----------------|-------------|--------------------|------------|
| Year | Hiring Plan | Actual | Difference | Hiring Plan | Actual EOY | Difference |
| 2017 | \$ 372,000,000 | Not Available | Not Available | 5,240 | 4,935 | (305) |
| 2018 | \$ 364,000,000 | \$ 349,885,528 | \$ (14,114,472) | 4,988 | 4,983 | (5) |
| 2019 | \$ 383,000,000 | \$ 386,017,378 | \$ 3,017,378 | 5,038 | 5,104 | 66 |
| 2020 | \$ 396,000,000 | | | 5,063 | | |
| 2021 | \$ 408,000,000 | | | 5,088 | | |
| 2022 | \$ 422,000,000 | | | 5,113 | | |
| 2023 | \$ 438,000,000 | | | 5,163 | | |
| 2024 | \$ 454,000,000 | | | 5,213 | | |
| 2025 | \$ 471,000,000 | | | 5,263 | | |
| 2026 | \$ 488,000,000 | | | 5,313 | | |
| 2027 | \$ 507,000,000 | | | 5,363 | | |
| 2028 | \$ 525,000,000 | | | 5,413 | | |
| 2029 | \$ 545,000,000 | | | 5,463 | | |
| 2030 | \$ 565,000,000 | | | 5,513 | | |
| 2031 | \$ 581,000,000 | | | 5,523 | | |
| 2032 | \$ 597,000,000 | | | 5,523 | | |
| 2033 | \$ 614,000,000 | | | 5,523 | | |
| 2034 | \$ 631,000,000 | | | 5,523 | | |
| 2035 | \$ 648,000,000 | | | 5,523 | | |
| 2036 | \$ 666,000,000 | | | 5,523 | | |
| 2037 | \$ 684,000,000 | | | 5,523 | | |

| Comp Pay by Month - 2020 | Anr | nual Divided by 26
Pay Periods | Actual | Difference | 2020 Cumulative
Difference | Number of Employees -
EOM | Difference |
|--------------------------|-----|-----------------------------------|------------------|-----------------|-------------------------------|------------------------------|------------|
| January | \$ | 30,461,538 | \$
31,291,360 | \$
829,821 | \$
829,821 | 5136 | 73 |
| February | \$ | 30,461,538 | \$
31,414,646 | \$
953,108 | \$
1,782,929 | 5114 | 51 |
| March | \$ | 30,461,538 | \$
31,492,765 | \$
1,031,226 | \$
2,814,156 | 5093 | 30 |
| April | \$ | 45,692,308 | \$
47,775,422 | \$
2,083,114 | \$
4,897,270 | 5125 | 62 |
| May | \$ | 30,461,538 | \$
32,261,636 | \$
1,800,098 | \$
6,697,367 | 5113 | 50 |
| June | \$ | 30,461,538 | \$
32,512,380 | \$
2,050,842 | \$
8,748,209 | 5173 | 110 |
| July | \$ | 30,461,538 | \$
32,568,582 | \$
2,107,043 | \$
10,855,252 | 5175 | 112 |
| August | \$ | 30,461,538 | \$
32,861,998 | \$
2,400,460 | \$
13,255,712 | 5033 | (30) |
| September | \$ | 45,692,308 | \$
49,783,989 | \$
4,091,681 | \$
17,347,393 | 5001 | (62) |
| October | \$ | 30,461,538 | \$
33,160,417 | \$
2,698,878 | \$
20,046,271 | 4974 | (89) |
| November | \$ | 30,461,538 | \$
33,202,666 | \$
2,741,128 | \$
22,787,399 | 5093 | 30 |
| December | \$ | 30,461,538 | | | | | |



ITEM #C5

| Торіс: | oard approval of Trustee education and travel | |
|-------------|---|--|
| | Future Education and Business-related Travel
Future Investment-related Travel | |
| Discussion: | Per the Education and Travel Policy and Procedure, planned True
education and business-related travel and education which does not invest
travel requires Board approval prior to attendance. | |
| | Attached is a listing of requested future education and travel noting approval status. | |
| | Per the Investment Policy Statement, planned Trustee travel relate
investment monitoring, and in exceptional cases due diligence, requ
Board approval prior to attendance. | |
| | There is no future investment-related travel for Trustees at this time. | |

Future Education and Business Related Travel & Webinars Regular Board Meeting – January 14, 2021

ATTENDING APPROVED

| 1. | Conference:
Dates:
Location:
Cost: | NCPERS FALL Conference
February 2-3, 2021
Virtual
\$350 | | |
|----|---|--|----|------------|
| 2. | Conference: | NCPERS Accredited Fiduciary Program (NAF)
Modules 1 and 2 | | |
| | Dates:
Location:
Cost: | March 2-5, 2021
Virtual
\$400 | | |
| 3. | Conference: | NCPERS Accredited Fiduciary Program (NAF)
Modules 3 and 4 | | |
| | Dates:
Location:
Cost: | March 9-12, 2021
Virtual
\$400 | | |
| 4. | Conference:
Dates:
Location:
Cost: | TEXPERS Annual Conference
May 21-26, 2021
Austin, TX
TBD | КН | 12/10/2020 |
| 5. | Conference:
Dates:
Location:
Cost: | TEXPERS Summer Conference
August 29-31, 2021
San Antonio, TX
TBD | | |

Page 1 of 1



ITEM #C6

| Торіс: | Actuarial Services |
|------------------------|--|
| Discussion: | DPFP's contract with its actuary, The Segal Company Inc. (Segal) expired December 31, 2020. |
| | In 2015, the Board gave direction to conduct a competitive selection
process for specific service providers, including the actuary firm, every
five years unless the Board explicitly waives or extends the requirement. |
| | The Segal Group, Inc. has prepared the system annual actuarial valuations
and provided other actuarial services for five years. Staff believes it is
important to have consistency in actuary services though the legislatively
mandated review process in 2024 and the 2025 legislative session. |
| | Segal has proposed a contract renewal expiring at December 31, 2025 with annual service fees that increase annually between 1.2 and 1.5%. The Experience Review in 2025 is proposed at the current fee. |
| Staff | |
| Recommendation: | Authorize the Executive Director to renew the contract with The Segal Group, Inc and waive the requirement to conduct a competitive section process until the end of the term of this contract, December 31, 2025. |
| | Regular Board Meeting – Thursday, January 14, 2021 |



ITEM #C7

| Торіс: | Legislative Services |
|-------------|---|
| Discussion: | DPFP's contract with its legislative consultant HillCo Partners (Hillco) expired November 30, 2020. |
| | In 2015, the Board gave direction to conduct a competitive selection process
for specific service providers, including the legislative consulting firm, every
five years unless the Board explicitly waives or extends the requirement. |
| | Hillco has been the legislative consultants for DPFP for decades. |
| | Staff believes Hillco Partners should be retained for the following reasons: |
| | - HillCo was very effective during the 2017 legislative session in keeping legislators informed about the effect on DPFP of the various legislative proposals and helping to educate the legislators on the needs of DPFP with respect to such legislation. The historical knowledge of DPFP is helpful and the consistency through the 2025 session will be important. |
| | - HillCo continues to be one of the most respected legislative firms in Austin with extensive pension knowledge. |
| | |

ITEM #C7 (continued)

- HillCo personnel who work directly with DPFP, Clint Smith, Eddie Solis and Buddy Jones have a long history with DPFP and understand in depth our legislative needs.

Staff

Recommendation: Authorize the Executive Director to renew DPFP's contract with HillCo Partners on its current terms for two years (November 30, 2022) and waive the requirement to conduct a competitive selection process until after the 2025 legislative session.



Topic:

DISCUSSION SHEET

ITEM #C8

Discussion: Investment Staff will brief the Board on recent events and current developments with respect to the investment portfolio.



Portfolio Update

January 14, 2020

Adjusted Asset Allocation

In this view staff adjusts reported private market values to roughly estimate the impact of events that have not yet been recognized.

| DPFP Asset Allocation Using | 12/31/20 | Adjust | ments | Adj. N | JAV | Target | | Variar | nce |
|-------------------------------------|----------|---------|----------|---------|--------|---------|--------|---------|-------|
| Stressed Private Market Values | NAV | \$ mil. | % of NAV | \$ mil. | % | \$ mil. | % | \$ mil. | % |
| Equity | 910 | -49 | -5.4% | 861 | 45.6% | 1,038 | 55.0% | -176 | -9.4% |
| Global Equity | 651 | 0 | 0.0% | 651 | 34.5% | 755 | 40.0% | -103 | -5.5% |
| Emerging Markets | 61 | 0 | 0.0% | 61 | 3.2% | 189 | 10.0% | -127 | -6.8% |
| Private Equity* | 198 | -49 | -24.7% | 149 | 7.9% | 94 | 5.0% | 54 | 2.9% |
| Fixed Income | 568 | 0 | 0.0% | 568 | 30.1% | 660 | 35.0% | -92 | -4.9% |
| Safety Reserve - Cash | 86 | 0 | 0.0% | 86 | 4.6% | 57 | 3.0% | 30 | 1.6% |
| Safety Reserve - ST IG Bonds | 217 | 0 | 0.0% | 217 | 11.5% | 226 | 12.0% | -9 | -0.5% |
| Investment Grade Bonds | 75 | 0 | 0.0% | 75 | 4.0% | 75 | 4.0% | -1 | 0.0% |
| Global Bonds | 0 | 0 | | 0 | 0.0% | 75 | 4.0% | -75 | -4.0% |
| Bank Loans | 72 | 0 | 0.0% | 72 | 3.8% | 75 | 4.0% | -4 | -0.2% |
| High Yield Bonds | 74 | 0 | 0.0% | 74 | 3.9% | 75 | 4.0% | -1 | -0.1% |
| Emerging Mkt Debt | 38 | 0 | 0.0% | 38 | 2.0% | 75 | 4.0% | -37 | -2.0% |
| Private Debt* | 6 | 0 | 0.0% | 6 | 0.3% | 0 | 0.0% | 6 | 0.3% |
| Real Assets* | 519 | -61 | -11.8% | 458 | 24.3% | 189 | 10.0% | 269 | 14.3% |
| Real Estate* | 349 | -56 | -15.9% | 294 | 15.6% | 94 | 5.0% | 199 | 10.6% |
| Natural Resources* | 126 | -6 | -4.5% | 120 | 6.4% | 94 | 5.0% | 26 | 1.4% |
| Infrastructure* | 44 | 0 | 0.0% | 44 | 2.3% | 0 | 0.0% | 44 | 2.3% |
| Total | 1,997 | -110 | -5.5% | 1,886 | 100.0% | 1,886 | 100.0% | 0 | 0.0% |
| Safatu Basania x2270M-20 ma nat CC | 202 | | 0.00/ | 202 | 16 10/ | 202 | 15.00/ | 20 | 1 10 |
| Safety Reserve ~\$270M=30 mo net CF | 303 | 0 | | 303 | 16.1% | 283 | 15.0% | 20 | 1.1% |
| *Private Mkt. Assets w/NAV Discount | 722 | -110 | -15.2% | 612 | 32.4% | 283 | 15.0% | 329 | 17.4% |

Source: JP Morgan Custodial Data, Staff Estimates and Calculations

Numbers may not foot due to rounding



data is preliminary

2

Public Market Performance Estimates

Preliminary Public Markets Performance Estimates

| | 4Q20 t | hrough 12/ | 31/20 | 1/20 YTD through 12/3 | | | 31/20 | |
|---------------------------------|---------|------------|--------|-----------------------|---------|--------|--------|--|
| Net of fees | Manager | Index | Excess | | Manager | Index | Excess | |
| Global Equity | 16.06% | 15.70% | 0.36% | | 16.03% | 16.26% | -0.23% | |
| Boston Partners | 22.30% | 13.96% | 8.34% | | 7.14% | 15.90% | -8.76% | |
| Boston Partners vs. value index | 22.30% | 15.73% | 6.57% | | 7.14% | -1.15% | 8.29% | |
| Manulife | 10.97% | 14.69% | -3.72% | | 7.78% | 16.27% | -8.49% | |
| Invesco (fka OFI) | 17.78% | 14.69% | 3.09% | | 29.81% | 16.27% | 13.54% | |
| Walter Scott | 13.32% | 14.69% | -1.36% | | 19.36% | 16.27% | 3.09% | |
| RBC, EM Equity | 17.03% | 16.39% | 0.64% | | 15.19% | 14.93% | 0.26% | |
| | | | | | | | | |
| Fixed Income | 3.28% | 3.52% | -0.24% | | 6.45% | 9.02% | -2.57% | |
| IR+M, short term debt | 0.49% | 0.21% | 0.28% | | 4.68% | 3.33% | 1.35% | |
| Longfellow, IG Bonds* | 1.36% | 0.67% | 0.69% | | 0.91% | -0.20% | 1.11% | |
| Brandywine, global bonds** | 5.61% | 1.92% | 3.69% | | 6.71% | 7.76% | -1.05% | |
| Loomis, High Yield | 7.97% | 7.66% | 0.31% | | 8.46% | 7.02% | 1.44% | |
| Pacific Asset Mgt., Bank Loans | 2.96% | 3.63% | -0.67% | | 3.00% | 2.77% | 0.23% | |
| Ashmore, EMD | 10.32% | 6.76% | 3.56% | | 2.29% | 3.83% | -1.54% | |

Source: JPM Morgan custody data, manager reports, Investment Staff estimates and calculations

*Longfellow returns start from 7/31/20

**Brandywine liquidated 11/30/20

4Q20 data is preliminary



3

55

Investment Activity

- Liquidation of private market assets remains the top focus. Significant delays expected due to COVID-19 market disruption.
- Staff continuing evaluation of and engagement with end-of-life private equity funds.
- Investment Advisory Committee meeting on 12/17/20
- Passive Global Equity manager search completed with Board recommendation under separate item.
- Loomis US HY IMA executed and product transitioned to on 12/31/20. This was mostly administrative as predecessor global product was already in line with new guidelines.
- Staff Investment Policy review completed. No urgent revisions. Will wait for next revision opportunity.
- On-deck: US and Non-US small-cap equity search, asset allocation study (early/mid 2021)



2021 Investment Review Plan*

| January | • Real Estate Reviews: Vista 7, King's Harbor, & Museum Twr. |
|----------|--|
| February | Real Estate: AEW Presentation |
| March | Real Estate: Clarion Presentation |
| April | Timber: Staff Review of FIA & BTG |
| May | Natural Resources: Hancock Presentation |
| July | Infrastructure: Staff review of AIRRO and JPM Maritime |
| August | Staff review of Private Equity and Debt |
| Sept. | Public Equity Manager Reviews |
| October | Fixed Income Manager Reviews |

*Presentation schedule is subject to change.

Staff presentations targeted for 15 minutes, Manager presentations 30 – 60 minutes.





ITEM #C9

| Topic: | Investment Advisory Committee |
|-------------|---|
| | Portions of the discussion under this topic may be closed to the public under the terms of Section 551.071 of the Texas Government Code. |
| | a. Report on Investment Advisory Committeeb. Investment Advisory Committee Meetings |
| Discussion: | a. The Investment Advisory Committee met on December 17, 2020. The Committee Chair and Investment Staff will comment on Committee observations and advice. |
| | b. At the December 17, 2020 meeting, the Investment Advisory Committee unanimously approved a motion to recommend to the Board to make all regularly scheduled meetings of the Investment Advisory Committee open to the public provided there is no legal requirement to allow for public comment at such meetings. |
| | Staff seeks Board guidance with respect to holding public meetings of the
Investment Advisory Committee and Trustee participation in such
meetings to inform potential revisions to the Investment Policy Statement. |



ITEM #C10

Topic:Global Equity Structure and Passive Investment Manager

Discussion: At the December 2020 Board meeting, Staff and Meketa proposed a structure for the Global Equity asset class that established target weights for the current active managers and added allocations to global passive, US small cap, and non-US small cap. Staff worked with Meketa and the Investment Advisory Committee during the fourth quarter of 2020 to evaluate potential passive global equity managers. Staff will present a brief review of the analysis and recommend an investment manager for the role.

Recommendation: a. Approve the proposed structure for the Global Equity asset class.

- **b.** Approve the Staff recommendation for hiring a passive global equity investment manager.
- c. Approve the proposed funding for the passive global equity investment.



GLOBAL EQUITY ASSET CLASS STRUCTURE

Date:January 8, 2021To:DPFP Board of TrusteesFrom:DPFP Investment StaffSubject:Global Equity Asset Class Structure

At the December 10, 2020 Board meeting, staff and Meketa proposed the following structure for the Global Equity asset class.

| Manager | (as % of global equity) | (as % of total DPFP) |
|-----------------------------------|-------------------------|----------------------|
| Boston Partners Global Equity | 17.5% | 7.0% |
| Manulife Global Equity | 17.5% | 7.0% |
| Walter Scott Global Strategy | 17.5% | 7.0% |
| Invesco/OFI Global Equity | 17.5% | 7.0% |
| MSCI ACWI IMI Index* | 15.0% | 6.0% |
| Active Developed ex US Small Cap* | 7.5% | 3.0% |
| Active US Small Cap* | 7.5% | 3.0% |
| *Managers not yet hired | 100% | 40% |

Implementation

- In a separate memo, staff is recommending Northern Trust as a passive global equity manager (MSCI ACWI IMI Index) to be funded from the current active managers.
- Looking forward, staff intends to overweight the passive global equity manager (Northern Trust) in preparation for funding small cap managers later in 2021, once the searches are completed.

Recommendation

Approve the proposed structure for the Global Equity asset class.



PASSIVE GLOBAL EQUITY IMPLEMENTATION RECOMMENDATION

| Date: | January 8, 2021 |
|----------|---|
| То: | DPFP Board of Trustees |
| From: | DPFP Investment Staff |
| Subject: | Passive Global Equity Implementation Recommendation |

Executive Summary

At the December 2020 Board meeting, Staff and Meketa proposed a global equity structure that included a passive global equity manager allocation of 6% of the entire fund. Staff worked with Meketa and the Investment Advisory Committee (IAC) during the fourth quarter of 2020 to evaluate passive global equity managers. Staff identified Blackrock, State Street, and Northern Trust as managers that all provide solid passive global equity solutions with similar results. Although no solution stands out as being demonstrably superior, Staff is recommending Northern Trust based on low fees and shorter trade notice. Meketa and the IAC are supportive of this recommendation.

Passive Manager Evaluation Process

Meketa surveyed large index providers via a blind RFI process and produced a list of potential providers and associated fees. Staff initially requested a proposal from Blackrock based on lower fee indications and a proposal from Vanguard based on an existing DPFP relationship. Staff then recommended a BlackRock fund to the IAC. However, following IAC feedback expressing concerns regarding securities lending risk, staff reached out to State Street and Northern Trust who both offered non-lending funds.

Staff consulted with Meketa to identify the key metrics on which to evaluate passive index providers, which include, but are not limited to investment vehicle, fees, liquidity, trade notice and settlement, and securities lending activity. Through discussions with providers, DPFP staff also sought to understand key performance drivers, competitive advantages, and qualitative factors regarding service and data delivery. A summary comparison of key metrics and qualitative factors follow.

Staff emailed a recommendation packet to the IAC in early January indicating a preference for Northern Trust. All IAC members responded and were supportive of a Northern Trust recommendation.



Fund Comparison

| Manager | Vehicle | Securities
Lending | Comp.
AUM | Mgmt
Fee | Fund
Expenses | Trade
Notice |
|-------------------------------------|---------------------|-----------------------|--------------|---|--------------------------|-----------------|
| Northern Trust | Commingled
trust | No | \$2.7B | 4 bps | ~1.41
bps
1.75 cap | T-1 |
| State Street (SSGA) | Commingled
trust | No | \$9.9B | 5 bps <=
\$100M
4 bps >
\$100M | 2.3 bps
recently | T-2 |
| Blackrock | Tax exempt CIT | 50/50 split | \$3.5B | 4 bps | 1.22 bps | T-2 |
| Vanguard Total
World Stock Index | Mutual Fund | ~96/4 split | \$3.1B | 8 bps | ~2 bps | T-1 |

Benchmarks are MSCI ACWI IMI except Vanguard which is FTSE Global All-Cap

Performance as of 9/30/20

| | 5 yr Tracking | Trailing 1 yr% | | | Tr | ailing 3 yı | % | Trailing 5 yr% | | | |
|---------------------|---------------|----------------|-------|--------|------|-------------|--------|----------------|-------|--------|--|
| Manager | Error | Mgr. | Index | Excess | Mgr. | Index | Excess | Mgr. | Index | Excess | |
| Northern Trust | 0.50 | 10.10 | 9.57 | 0.53 | 6.94 | 6.47 | 0.47 | 10.47 | 9.97 | 0.50 | |
| State Street (SSGA) | 0.06 | 10.02 | 9.57 | 0.45 | 6.91 | 6.47 | 0.44 | 10.44 | 9.97 | 0.47 | |
| Blackrock | 0.10 | 10.04 | 9.57 | 0.47 | 6.95 | 6.47 | 0.48 | 10.49 | 9.97 | 0.52 | |
| Vanguard | 0.80 | 10.23 | 10.14 | 0.09 | 7.00 | 7.07 | -0.07 | 10.42 | 10.53 | -0.11 | |

Sources: Meketa and Vanguard

Performance is gross of management fees, but net of operating expenses

Comparative Summary

- Vanguard is not favored due to its higher fee of 8 bps. Absolute performance is higher recently due to the different benchmark. However, excess return is lower due to less efficient foreign dividend tax reclamation. Staff also considered an option with separate US and non-US funds, but this was overly complex vs. other options.
- Excess returns are similar for the other funds and are primarily driven by foreign tax reclamation.
- Blackrock provides the best long-term performance at a 4-bps fee. The 4-5 bps performance advantage is consistent with expectations for the contribution from securities lending.
- For Blackrock, trading costs for investor cash flows are absorbed by the investor, while for State Street and Northern trust these costs are spread across the fund.
- State Street provides the largest fund although the proposed fee is 1 bp higher than Northern Trust or Blackrock below \$100M AUM, which equates to \$10,000/yr.
- Northern Trust is also at the lowest fee level of 4 bps and provides shorter 1-day trade notice. AUM is smaller at \$2.7B and DPFP would represent 4% of AUM pro-forma. Tracking error is substantially higher at 50 bps. This is due to fair value pricing methodology, which does not materially impact long-term performance.



Conclusions

Blackrock, State Street, and Northern Trust all provide solid passive global equity solutions with similar results. Although no solution stands out as being demonstrably superior, Staff is recommending Northern Trust based on the following factors. Meketa concurs with this view, and the IAC is supportive as well.

- Eliminates securities lending risk
- Low management fee at 4bps
- Capped administrative fee
- Shorter trade notice period

The Appendix beginning on the following page contains an overview of Northern Trust's organization, key people, recent performance, philosophy, process, and portfolio characteristics. Additional details can be found in the attached fact sheet and presentation.

Recommendation

Staff recommends investing in the Northern Trust MSCI ACWI IMI commingled index fund for the passive global equity allocation. The Investment Advisory Committee and Meketa support this recommendation. This will be a Traditional Investment based on the criteria in Appendix D (Alternative Investments) of the Investment Policy.

Staff recommends funding Northern Trust by rebalancing each of the four existing active global equity managers to 7% target weights (~\$132 million). The proposed funding would result in a contribution of approximately \$123 million to Northern Trust, representing 6.5% of the total fund vs. a 6.0% target.

Staff recommends that the passive global equity allocation be allowed to accumulate additional contributions on an interim basis prior to selecting and funding investment managers for U.S. small cap (3% target) and International small cap (3% target).

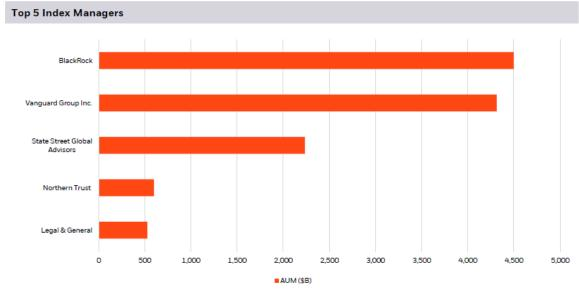
2021 01 14 Board Meeting - REGULAR AGENDA 2021 01 14



APPENDIX Northern Trust MSCI ACWI IMI Index Overview

Northern Trust Overview

Northern Trust was originally started as a bank in 1889. The Northern Trust investments business was founded in 1998 and provides asset servicing, investment management, and wealth management services to institutions and individuals. The firm is headquartered in Chicago, Illinois and has over 77 office locations worldwide. The company is publicly traded under ticker NTRS and is currently led by Chairman and CEO Michael O'Grady. As of September 30, 2020, Northern Trust had \$1.3 trillion in assets under management and \$13.1 trillion under custody/administration.



Northern Trust is one of the Top 5 Index Managers by AUM.

Source: Pensions & Investments (AUM data as of 6/30/2019)

Philosophy

Northern Trust's investment philosophy is grounded in the belief that to efficiently replicate benchmark characteristics, it is vital to consider liquidity, transaction costs, and risk throughout the investment process. The approach focuses on the inherent trade-off between costs and tracking error and seeks to minimize turnover with associated costs while considering the resultant impact to the active risk to the portfolio. Utilizing an optimizer tool that seeks to match the benchmark beta, risk characteristics, and industry, sector, and country weights is a critical component of the investment process.

Process

To achieve its objective, the fund employs a replication technique, which generally seeks to hold each index constituent in its proportional index weight. The fund may accomplish this by investing in other non-lending collective trusts managed by Northern Trust or individual common stocks. Sampled strategies (buying only a representative sample of stocks in the index) are utilized when



appropriate as determined by the optimization model based on transaction cost and tracking error risk. The investment process is a continuous cycle of implementation and portfolio construction analysis, performance and attribution analysis, and risk controls compliance analysis.

Northern Trust utilizes its Intelligent Indexing platform to create efficient portfolios focused on the following key initiatives:

- A customized approach that results in replicated portfolios where appropriate and sampled strategies where identified as appropriate by the optimization process.
- Dynamic investment process that employs innovative technology to maximize liquidity and minimize transaction costs.
- Innovative index change strategies that emphasize the minimization of wealth erosion.
- Multi-dimensional risk management that tightly constrains portfolios at the region, country, sector, industry, stock and risk factor level.

Northern Trust risk oversight involves continuous monitoring of portfolio risk, performance, and attribution compliance. The following reviews are a critical component of the investment process.

- Daily Reviews by portfolio management team and compliance team:
 - o Observe projected vs. actual tracking error
 - Evaluate positioning, risks, and costs
 - Monitor changes in index constituents and characteristics
 - o Real-time validation of holdings vs. guidelines
 - Pre and post-trade compliance
- Monthly Reviews by Asset Management Risk Committee:
 - Oversight and monitoring of investment, operational, and regulatory risks
- Quarterly Reviews by Investment Governance Committee:
 - Performance results vs. benchmark and peer group
 - Investment strategy decisions and governance



Performance

The fund has generated over 40 bps excess return annualized over time, primarily due to dividend tax reclamation.

| NORTHERN INVESTMENTS
COLLECTIVE FUNDS PERFORMANCE
AS OF NOVEMBER 30, 2020 | | | | | | | | | | | | | | |
|---|-------|---------|--------|------------|------------|------------|------------|----------|------------|----------|------------|------------|-----------|-------|
| | INTE | RNATIO | NAL IN | IDEX - | COLLE | CTIVE F | UNDS | | | | | | | |
| | One | Trail | | Trail
1 | Trail
2 | Trail
3 | Trail
4 | Trail | Trail
6 | Trail | Trail
8 | Trail
9 | Trail | |
| | Month | Quarter | YTD | Year | Year* | Year* | Year* | 5 Year * | Year* | 7 Year * | Year* | Year* | 10 Year * | ITD* |
| Northern Trust All Country World Investable Market Index Fund - Non- | | | | | | | | | | | | | | |
| Lending | 12.50 | 6.84 | 11.15 | 15.06 | 14.34 | 8.96 | 12.80 | 11.10 | 8.89 | 8.74 | 10.63 | n/a | n/a | 10.47 |
| MSCI ACWI IMI | 12.66 | 6.80 | 10.75 | 14.67 | 13.93 | 8.54 | 12.35 | 10.65 | 8.44 | 8.30 | 10.18 | n/a | n/a | 10.02 |
| Excess Return | -0.16 | 0.04 | 0.40 | 0.38 | 0.40 | 0.42 | 0.45 | 0.45 | 0.45 | 0.44 | 0.46 | | | 0.46 |

Source: Northern Trust

Portfolio Characteristics

The fund is similar to the benchmark in terms of market cap and key financial metrics.

| CHARACTERISTICS | Fund | Benchmark ¹ |
|--|------------|------------------------|
| Number of Equity Securities | 8,755 | 8,726 |
| Weighted Average
Market Cap (\$M) | 260,889.21 | 259,288.18 |
| Trailing 12-month
Price-to-Earnings Ratio | 22.34 | 22.46 |
| Price-to-Book Ratio | 2.35 | 2.41 |
| Dividend Yield (%) | 2.18 | 2.16 |
| 3-Year EPS (%) | 12.68 | 12.59 |
| Return on Equity (%) | 18.44 | 18.29 |
| Annual Portfolio Turnover
as of 7/31/20 (%) | 48.09 | |

| RISK CHARACTERISTICS (3 YR) | Fund |
|-------------------------------|-------|
| Beta* | 0.99 |
| Annualized Standard Deviation | 16.98 |
| Tracking Error* | 0.65 |

*Measured against the Fund's benchmark

Source: Northern Trust

2021 01 14 Board Meeting - REGULAR AGENDA 2021 01 14



The Northern Trust portfolio is well-aligned with the MSCI ACWI IMI benchmark index in terms of holdings and sector allocations.

| TOP HOLDINGS % | Fund | Benchmark ¹ |
|--|---|---|
| Apple Inc. | 3.46 | 3.47 |
| Microsoft Corporation | 2.61 | 2.62 |
| Amazon.com, Inc. | 2.30 | 2.31 |
| Facebook, Inc. Class A | 1.09 | 1.09 |
| Alibaba Group Holding Ltd.
Sponsored ADR | 0.94 | 0.95 |
| Alphabet Inc. Class C | 0.77 | 0.77 |
| Alphabet Inc. Class A | 0.76 | 0.76 |
| Johnson & Johnson | 0.68 | 0.68 |
| Tencent Holdings Ltd. | 0.65 | 0.65 |
| Taiwan Semiconductor
Manufacturing Co., Ltd. | 0.63 | 0.64 |
| | | |
| SECTOR | | |
| SECTOR
ALLOCATION % | Fund | Benchmark ¹ |
| | Fund 20.82 | Benchmark ¹
20.86 |
| ALLOCATION % | | |
| ALLOCATION %
Information Technology | 20.82 | 20.86 |
| ALLOCATION %
Information Technology
Consumer Discretionary | 20.82
12.96 | 20.86
12.97 |
| ALLOCATION %
Information Technology
Consumer Discretionary
Health Care | 20.82
12.96
12.59 | 20.86
12.97
12.59 |
| ALLOCATION %
Information Technology
Consumer Discretionary
Health Care
Financials | 20.82
12.96
12.59
12.38 | 20.86
12.97
12.59
12.35 |
| ALLOCATION %
Information Technology
Consumer Discretionary
Health Care
Financials
Industrials | 20.82
12.96
12.59
12.38
10.52 | 20.86
12.97
12.59
12.35
10.52 |
| ALLOCATION %
Information Technology
Consumer Discretionary
Health Care
Financials
Industrials
Communication Services | 20.82
12.96
12.59
12.38
10.52
8.65 | 20.86
12.97
12.59
12.35
10.52
8.66 |
| ALLOCATION %
Information Technology
Consumer Discretionary
Health Care
Financials
Industrials
Communication Services
Consumer Staples | 20.82
12.96
12.59
12.38
10.52
8.65
7.64 | 20.86
12.97
12.59
12.35
10.52
8.66
7.62 |
| ALLOCATION %
Information Technology
Consumer Discretionary
Health Care
Financials
Industrials
Communication Services
Consumer Staples
Materials | 20.82
12.96
12.59
12.38
10.52
8.65
7.64
5.09 | 20.86
12.97
12.59
12.35
10.52
8.66
7.62
5.07 |
| ALLOCATION %
Information Technology
Consumer Discretionary
Health Care
Financials
Industrials
Communication Services
Consumer Staples
Materials
Real Estate | 20.82
12.96
12.59
12.38
10.52
8.65
7.64
5.09
3.53 | 20.86
12.97
12.59
12.35
10.52
8.66
7.62
5.07
3.54 |

NORTHERN TRUST ASSET MANAGEMENT

EQUITY

AS OF 3Q20

ALL COUNTRY WORLD COLLECTIVE A INVESTABLE MARKET INDEX FUND - NON-LENDING

Investment Objective

The primary objective of the Northern Trust Collective All Country World Investable Market Index Fund - Non-Lending is to provide investment results that approximate the overall performance of the MSCI All Country World Investable Market Index

Investment Approach

To achieve its objective, the Fund employs a replication technique which generally seeks to hold each index constituent in its proportional index weight. The Fund may make limited use of futures and/or options for the purpose of maintaining equity exposure. This Fund may not participate in securities lending.

INVESTMENT PERFORMANCE % - AS OF 9/30/20

All Country World Investable Market Index Fund - Non-Lending
 MS AC WId Idx IMI Nt¹



| Benchmark ¹ | 8.11 | 0.48 | 9.57 | 6.47 |
|------------------------|------|------|------|------|
| | | | | |

PERFORMANCE DISCLOSURES

Past performance is not indicative of future results. Returns for periods greater than one year are annualized and represent geometrically linked rates of return. Gross performance returns shown do not reflect the deduction of investment management/advisory fees, assume the reinvestment of dividends and capital gains, and are net of transaction costs and other expenses (such as administrative expenses). Performance results will be reduced by the fees incurred in the management of the account. Investment management/advisory fees are charged outside of the trust. Performance results (or fees) are provided by Northern Trust Investments, Inc. Index performance returns do not reflect any management fees, transaction costs or expenses. It is not possible to invest directly in any index.

9.97

8.90

To illustrate the effect of the compounding fees, assuming an annual gross return of 8% and an annual investment management fee of 0.20%, a \$10,000,000 account would grow in value over five years to \$14,693,280 before fees and \$14,548,130 after deduction of fees. The fee illustration represents the deduction of the highest applicable management fee. Investment management/advisory fees are described in Northern Trust Investments, Inc. Form ADV Part 2A.

There can be no assurance that any portfolio investment objectives will be achieved. Risk controls and models do not promise any level of performance or guarantee against loss of principal. Any discussion of risk management is intended to describe Northern Trust's efforts to monitor and manage risk but does not imply low risk.

Northern Trust Asset Management is composed of Northern Trust Investments, Inc. Northern Trust Global Investments Limited, Northern Trust Fund Managers (Ireland) Limited, Northern Trust Global Investments Japan, K.K, NT Global Advisors Inc., 50 South Capital Advisors, LLC and investment personnel of The Northern Trust Company of Hong Kong Limited, Belvedere Advisors, LLC and The Northern Trust Company.

| NOT FDIC INSURED | MAY LOSE VALUE | NO BANK GUARANTEE |
|------------------|----------------|-------------------|
|------------------|----------------|-------------------|

| All Country World Investable Market Index Fund - Non-Lending |
|--|
|--|

| FUND | |
|------------------|-----------------------------------|
| OVERVIEW | Fund |
| Benchmark/Index | MS AC WId Idx IMI Nt ¹ |
| Inception Date | 10/22/12 |
| Total Net Assets | \$1.48 Billion |

| FEES AND | |
|-----------------------------|--------|
| EXPENSES | Fund |
| Administrative Fee Cap (%) | 0.0175 |
| Total Fees and Expenses (%) | 0.0175 |
| Per \$1000 Investment (\$) | 0.1750 |

As set forth in the Fund Declaration for each Fund, NTI has established an Administrative Fee Cap pursuant to which the sum of (i) the fees charged by the Fund's external auditor and (ii) the Custody and Fund Administration Fee paid by the Fund will not exceed a specified percentage of the Fund's assets. NTI may at any time modify or discontinue the above-described Fees and Expenses.

| FUND | | |
|--|------------|------------------------|
| CHARACTERISTICS | Fund | Benchmark ¹ |
| Number of Equity Securities | 8,755 | 8,726 |
| Weighted Average
Market Cap (\$M) | 260,889.21 | 259,288.18 |
| Trailing 12-month
Price-to-Earnings Ratio | 22.34 | 22.46 |
| Price-to-Book Ratio | 2.35 | 2.41 |
| Dividend Yield (%) | 2.18 | 2.16 |
| 3-Year EPS (%) | 12.68 | 12.59 |
| Return on Equity (%) | 18.44 | 18.29 |
| Annual Portfolio Turnover
as of 7/31/20 (%) | 48.09 | |

| PERFORMANCE AND | |
|-------------------------------|-------|
| RISK CHARACTERISTICS (3 YR) | Fund |
| Beta* | 0.99 |
| Annualized Standard Deviation | 16.98 |
| Tracking Error* | 0.65 |

*Measured against the Fund's benchmark

NORTHERN TRUST ASSET MANAGEMENT ALL COUNTRY WORLD INVESTABLE MARKET INDEX FUND - NON-LENDING

| CALENDAR YEAR RETURNS % | 2019 | 2018 | 2017 | 2016 | 2015 | 2014 | 2013 | 2012 | 2011 | 2010 |
|-------------------------|-------|--------|-------|------|-------|------|-------|------|------|------|
| Fund (Gross) | 26.83 | -9.61 | 24.32 | 8.86 | -1.74 | 4.20 | 24.07 | — | — | _ |
| Benchmark ¹ | 26.35 | -10.08 | 23.95 | 8.36 | -2.19 | 3.84 | 23.55 | - | | |

Performance quoted represents past performance and does not guarantee future results. Refer to fee illustration on prior page.

| TOP HOLDINGS % | Fund | Benchmark |
|---|------|-----------|
| Apple Inc. | 3.46 | 3.47 |
| Microsoft Corporation | 2.61 | 2.62 |
| Amazon.com, Inc. | 2.30 | 2.31 |
| Facebook, Inc. Class A | 1.09 | 1.09 |
| Alibaba Group Holding Ltd.
Sponsored ADR | 0.94 | 0.95 |
| Alphabet Inc. Class C | 0.77 | 0.77 |
| Alphabet Inc. Class A | 0.76 | 0.76 |
| Johnson & Johnson | 0.68 | 0.68 |
| Tencent Holdings Ltd. | 0.65 | 0.65 |
| Taiwan Semiconductor
Manufacturing Co., Ltd. | 0.63 | 0.64 |

SECTOR

| ALLOCATION % | Fund | Benchmark ¹ |
|------------------------|-------|------------------------|
| Information Technology | 20.82 | 20.86 |
| Consumer Discretionary | 12.96 | 12.97 |
| Health Care | 12.59 | 12.59 |
| Financials | 12.38 | 12.35 |
| Industrials | 10.52 | 10.52 |
| Communication Services | 8.65 | 8.66 |
| Consumer Staples | 7.64 | 7.62 |
| Materials | 5.09 | 5.07 |
| Real Estate | 3.53 | 3.54 |
| Utilities | 3.06 | 3.05 |
| Energy | 2.77 | 2.77 |

| TOP REGIONS/ | | |
|----------------|-------|------------------------|
| COUNTRIES % | Fund | Benchmark ¹ |
| United States | 57.46 | 57.31 |
| Japan | 7.34 | 7.36 |
| United Kingdom | 3.81 | 3.82 |
| China | 3.55 | 3.61 |
| Canada | 2.84 | 2.76 |
| Switzerland | 2.68 | 2.68 |
| France | 2.62 | 2.62 |
| Germany | 2.49 | 2.51 |
| Australia | 1.89 | 1.89 |
| Taiwan | 1.66 | 1.69 |

IMPORTANT INFORMATION

For One-on-One Use with Institutional Investors/Financial Professionals Only. Not For Retail Use. This information is intended for one-on-one use with current or prospective clients of Northern Trust Investments, Inc. This information is confidential and may not be duplicated in any form or disseminated without prior consent. Northern Trust and its affiliates may have positions in and may effect transactions in the markets, contracts and related investments different than described in this information. This information is obtained from sources believed to be reliable, and its accuracy and completeness are not guaranteed. Information does not constitute a recommendation of any investment strategy, is not intended as investment advice and does not take into account all the circumstances of each investor.

This factsheet is provided for informational purposes only and is not intended to be, and should not be construed as, an offer, solicitation or recommendation with respect to any transaction and should not be treated as legal advice, investment advice or tax advice. Recipients should not rely upon this information as a substitute for obtaining specific legal or tax advice from their own professional legal or tax advisors. Information is subject to change based on market or other conditions.

The fund is a collective trust fund for which Northern Trust Investments, Inc. serves as trustee. The fund is not a mutual fund and is privately offered. Prospectuses are not required and fees and expenses are not available in local publications. Information on fees and expenses can be obtained from Northern Trust Investments, Inc. Principal value and investment return's will fluctuate, so that a participant's units when redeemed may be worth more or less than the original investment. Fund participants and potential participants are strongly encouraged to review the fund's declaration of trust and fund declaration for additional information regarding the operation and investment objectives of the fund.

The information in this factsheet may not meet all requirements for an ERISA section 404(c) plan, as described in Department of Labor regulations under 29 CFR 2550.404c-1. In addition, the information in this factsheet may not meet all requirements of Department of Labor regulations under 29 CFR 2550.404a-5. To comply with such regulations, plan sponsors will need to provide plan participants with additional information and should contact the plan administrator or plan recordkeeper regarding disclosure of total expenses to participants.

INVESTMENT RISKS

The following Risks are for All Country World Investable Market Index Fund - Non-Lending:

EQUITY RISK: Equity securities (stocks) are more volatile and carry more risk than other forms of investments, including investments in high-grade fixed-income securities.

INDEX FUND RISK: The performance of the Fund is expected to be lower than that of the Index because of Fund fees and expenses.

INTERNATIONAL RISK: International investing involves increased risk and volatility.

DEFINITIONS

¹MSCI ACWI IMI Index includes large, mid cap and small cap segments and provides exhaustive coverage of these size segments by targeting a coverage range of close to 99% of the free float-adjusted market capitalization in each market. The Large Cap Indices target a coverage range of about 70% of the free float-adjusted market capitalization in each market; the Mid Cap Indices target a coverage range of about 15% of the free float-adjusted market capitalization in each market; and the Small Cap Indices target a coverage range of about 15% of the free float-adjusted market capitalization in each market; and the SMSCI ACWI IMI Index consists of 45 country indices comprising 24 developed and 21 emerging market country indices. The developed market country indices included are: Australia, Austria, Belgium, Canada, Denmark, Finland, France, Germany, Greece, Hong Kong, Ireland, Israel, Italy, Japan, Netherlands, New Zealand, Norway, Portugal, Singapore, Spain, Sweden, Switzerland, the United Kingdom and the United States. The emerging market country indices included are: Brazil, Chile, China, Colombia, Czech Republic, Egypt, Hungary, India, Indonesia, Korea, Malaysia, Mexico, Morocco, Peru, Philippines, Poland, Russia, South Africa, Taiwan, Thailand, and Turkey.

Tracking Error: Tracking error is a measure of the volatility of the differences in the return between a fund and its benchmark.
 The smaller the tracking error, the more the fund resembles the benchmark regarding risk and return characteristics.
 Beta: Beta is a measure of the volatility, or systematic risk, of a security or a portfolio in comparison to the market as a whole.
 Annualized Standard Deviation: Standard deviation is a measure of risk. In this case risk is represented by the funds price movements up or down over time.



For more complete information concerning this Fund, including risks and expenses, please contact your relationship manager or call 877/651-9156 to request a copy of the most recent Annual Report and read it carefully before investing in the Fund. ©2020 Northern Trust Corporation. Head Office: 50 South LaSalle Street, Chicago, Illinois 60603 U.S.A. I-101520-1370061-021221 ASSET MANAGEMENT

Equity Index Solutions



TABLE OF CONTENTS

- Northern Trust Asset Management Overview
- Index Management Capabilities and Team
- Investment Process
- Appendix

2

Northern Trust Asset Management Overview



northerntrust.com | © 2020 Northern Trust

3

PRINCIPLES THAT ENDURE

Service

Relentless drive to provide exceptional service.

Expertise

Resolving complex challenges with multi-asset class capabilities.

Integrity

Acting with the highest ethics, utmost honesty and unfailing reliability.



Northern Trust's core principles of service, expertise, and integrity have remained constant for over 125 years, guiding Northern Trust's evolution to a multi-faceted global financial services provider.

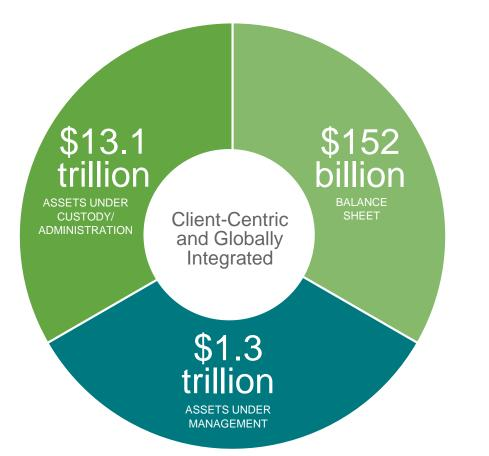
Throughout our history and changing market environments, we have led the financial services industry by aligning our efforts with these guiding principles.

Today, we remain committed to these founding principles which continue to unite and drive our partners around the globe — delivering our clients unparalleled service and expertise, with integrity.

NORTHERN TRUST CORPORATION

Serving the world's most-sophisticated clients – from sovereign entities and the wealthiest individuals, to the largest global corporations and hedge funds.

GLOBAL PLATFORM



AT A GLANCE

- Founded in 1889
- Headquartered in Chicago, IL
- Locations in 24 countries
- 20,000 global employees
- Diversified revenue streams
- A+ debt rating; well-capitalized¹

World's **most admired** companies®

Fortune Magazine²

As of September 30, 2020

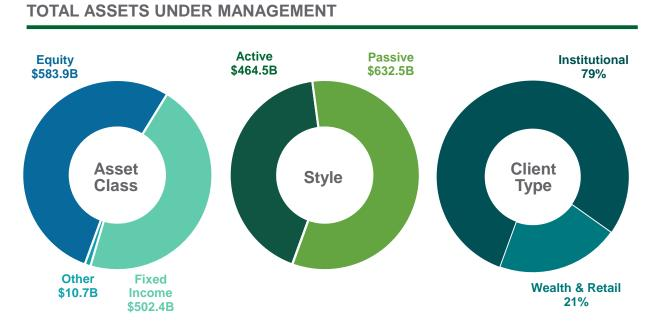
¹Standard and Poor's, senior debt

 $^2\mbox{For}$ additional information on these awards, see important information on page 10.

5

NORTHERN TRUST ASSET MANAGEMENT

A leading global investment manager with a client-centric culture rooted in a fiduciary heritage.



A TRUSTED PARTNER

Leveraging the strength of Northern Trust

Global network of investment professionals with deep expertise

Demonstrated ability to thrive in various market environments

Progressive thought leadership and unique insights

Solving complex global challenges with innovative solutions

Focused on placing the needs of our clients above all else

\$1.0 trillion TOTAL AUM* World's 18th largest asset manager

*Assets under management as of September 30, 2020. For the Northern Trust Asset Management entities included in AUM total, please see disclosure at end of this document. The above rankings are not indicative of future performance. Unless otherwise noted, rankings are based on total worldwide assets under management of \$1.0 trillion as of December 31, 2019 by Pensions & Investments magazine's 2020 Special Report on the Largest Money Managers.

northerntrust.com | © 2020 Northern Trust

ASSET MANAGEMENT EXPERTISE

Investment solutions and asset allocation informed by deep capital markets analysis. Comprehensive asset class capabilities from passive and factor-based, to fundamental active and multi-manager.

Capital Markets Expertise

| Equity | Fixed
Income | Alternatives | Solutions | Asset
Allocation |
|--|---|---|--|-----------------------|
| Factor-Based
Active
Passive
Tax Advantaged
Multi-Manager | Active
Passive
Cash Management
Multi-Manager | Hedge Funds
Private Equity
Private Credit
Real Assets
Infrastructure
Real Estate | Sustainable Investing
Retirement
Target Date
Multi-Manager
Investment Advisory
Focus Research | Strategic
Tactical |

Forward-looking, historically aware investment approach

GLOBAL PRODUCT VEHICLES

Collective Funds | Common Contractual Funds (CCF) | Common Funds | Exchange Traded Funds (ETFs) | Fonds voor Gemene Rekening (FGR)

Investment Company Variable Capital (ICVC) | Managed Accounts | Mutual Funds | Separate Accounts

A GLOBAL LEADER IN ASSET MANAGEMENT

Providing innovative solutions to meet client objectives has earned the confidence of global investors.

TOP MONEY MANAGER RANKING

Worldwide Assets¹ 18TH LARGEST

Worldwide Institutional Assets² 13TH LARGEST

Factor-Based Strategies¹ 7TH LARGEST

Sovereign Wealth Funds¹ 6TH LARGEST

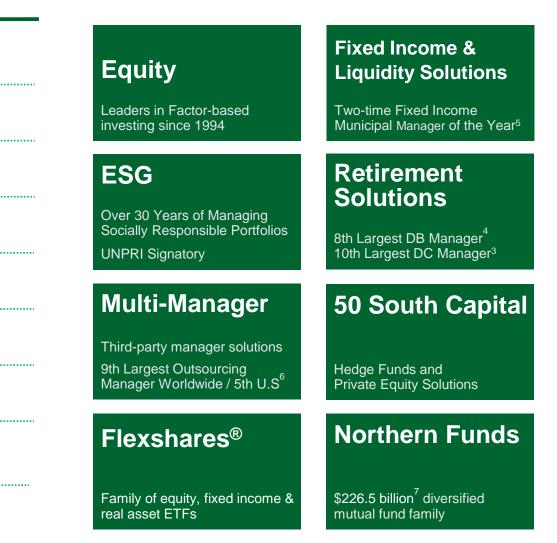
Endowment/Foundation Assets¹ 5TH LARGEST

Institutional Cash Manager³ 1ST IN THE U.S.

> Indexed (U.S.) Equity⁴ 4TH LARGEST

Indexed (U.S.) Fixed Income⁴ 4TH LARGEST

ETF Sponsor 16TH LARGEST IN THE U.S.⁸



¹Total worldwide assets under management. ²Worldwide institutional assets under management. ³U.S. Institutional, tax exempt. ⁴U.S. Institutional, tax exempt, managed internally. ⁵Institutional Investor, 2013 and 2014. ⁶Data as of March 31, 2020. ⁷Data as of September 30, 2020. ⁸Morningstar as of December 31, 2019 The above rankings are not indicative of future performance. Unless otherwise noted, rankings are based on total worldwide assets under management of \$1.0 trillion as of December 31, 2019 by Pensions & Investments magazine's 2020 Special Report on the Largest Money Managers.

northerntrust.com | © 2020 Northern Trust

+ Strength Opportunity

We're referred to as the stable institution that people trust—but trust and stability doesn't mean tired and stationary.

Quite the contrary; trust and stability mean we operate from a position of strength.

And with strength comes the ability to identify, create and seize opportunities for our clients.

IMPORTANT INFORMATION

2018 One of the World's Most Admired Companies

Fortune's survey partners at Hay Group starts with approximately 1,500 companies: the Fortune 1,000 -- the 1,000 largest U.S. companies ranked by revenue; non-U.S. companies in Fortune's Global 500 database with revenues of \$10 billion or more. Hay then selects the highest-revenues companies in each industry, surveying a total of 680 companies from 28 countries. To create the 51 industry lists, Hay polled executives, directors and analysts to rate companies in their own industry on nine criteria, from investment value to social responsibility. A company's score must rank in the top half of its industry survey to be listed. http://fortune.com/worlds-most-admired-companies

(click on `See our methodology and credits')

The information contained herein is intended for use with current or prospective clients of Northern Trust Investments, Inc. The information is not intended for distribution or use by any person in any jurisdiction where such distribution would be contrary to local law or regulation. This information is obtained from sources believed to be reliable, and its accuracy and completeness are not guaranteed. Information does not constitute a recommendation of any investment strategy, is not intended as investment advice and does not take into account all the circumstances of each investor. Information shown is current as of the date appearing in this material only and is subject to change without notice. Indices and trademarks are the property of their respective owners. All rights reserved.

Products and services provided by subsidiaries of Northern Trust Corporation may vary in different markets and are offered in accordance with local regulation. For more information, read our legal and regulatory information about individual market offices (available at northerntrust.com/disclosures).

Past performance is no guarantee of future results.

Northern Trust Asset Management is composed of Northern Trust Investments, Inc. Northern Trust Global Investments Limited, Northern Trust Fund Managers (Ireland) Limited, Northern Trust Global Investments Japan, K.K, NT Global Advisors Inc., 50 South Capital Advisors, LLC and investment personnel of The Northern Trust Company of Hong Kong Limited, Belvedere Advisors LLC and The Northern Trust Company.

© 2020 Northern Trust Corporation. Head Office: 50 South La Salle Street, Chicago, Illinois 60603 U.S.A.

Index Management Capabilities and Team



GLOBAL INDEX MANAGEMENT PLATFORM

Our transparent index management process considers risk, liquidity and costs at every stage while integrating pointed proxy voting policies and principles targeted at upholding stewardship practices.

FAST FACTS

\$628.8B AUM*

4th Largest Index Manager¹

2nd Largest CIT Manager

Manager of 4 of the **top 10 largest ESG index funds** globally

OUR CAPABILITIES

OUR ADVANTAGE

Integrated industry-leading global platform backed by significant scale and infrastructure Dynamic process centered around efficiency that is designed to be cost-efficient in scope from portfolio management to transitions

Innovative product suite focused on evolving indexing for traditional broad market capitalization to proprietary factor-based strategies and strong stewardship engagement

| Equity | Fixed Income | Real Assets |
|------------------------|---------------------------|-------------------|
| Developed Markets | Global Broad Fixed Income | Real Estate |
| Emerging Markets | Government Sectors | Infrastructure |
| Frontier Markets | Securitized Sectors | Natural Resources |
| Market-Cap Weighted | Credit Sectors | |
| Alternatively Weighted | Alternatively Weighted | |
| Alternatively Weighted | Alternatively Weighted | |

Sustainable Investing

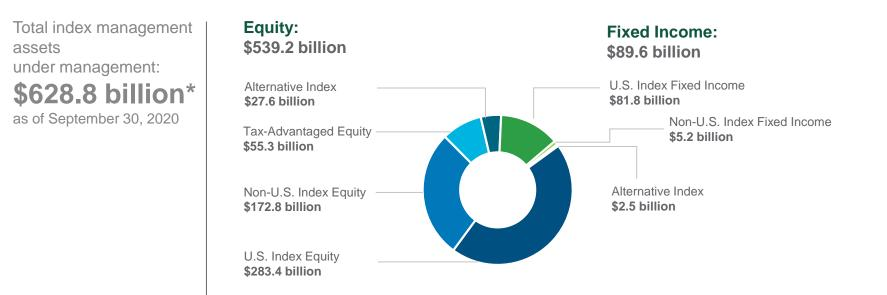
¹ Total worldwide assets under management. The above rankings are not indicative of future performance. Unless otherwise noted, rankings are based on total worldwide assets under management of \$1.0 trillion as of December 31, 2019 by Pensions & Investments magazine's 2020 Special Report on the Largest Money Managers. Assets under management as of 09/30/20

*Index Management AUM does not include \$3.6B of Multi-Manager Solutions Assets.

northerntrust.com | © 2020 Northern Trust

INDEX MANAGEMENT

Traditional market-cap weighted, alternatively-weighted and custom strategies for all asset classes



As of September 30, 2020 (updated quarterly). Source: NTAM Finance.

*Index Management AUM does not include \$3.6B of Multi-Manager Solutions Assets.

Northern Trust Asset Management is composed of Northern Trust Investments, Inc. Northern Trust Global Investments Limited, Northern Trust Fund Managers (Ireland) Limited, Northern Trust Global Investments Japan, K.K, NT Global Advisors Inc., 50 South Capital Advisors, LLC and investment personnel of The Northern Trust Company of Hong Kong Limited, Belvedere Advisors LLC and The Northern Trust Company to offer investment products and services to personal and institutional markets.

For purpose of compliance with the Global Investment Performance Standards (GIPS®) the firm is defined as Northern Trust Asset Management Services, a subset of Northern Trust Asset Management, and includes those investment products managed by NTI, NTGIL, NTGIJ and TNTC that are distributed through global channels.

82

As of 09/30/2020 Northern Trust Asset Management had assets under management totaling \$1.09 trillion of which \$1.03 trillion is part of the GIPS firm.

northerntrust.com | © 2020 Northern Trust

GLOBAL TRENDS IN INDEX MANAGEMENT

The seemingly simple world of index investing continues to grow in breadth and complexity.

| Global vs. Regional allocations | Smart Beta and
Factor Investing | Increasing use in
non-traditional asset
classes |
|---------------------------------|--|---|
| Increasing use of
ESG | Continued country
classification
changes | Self Indexing |

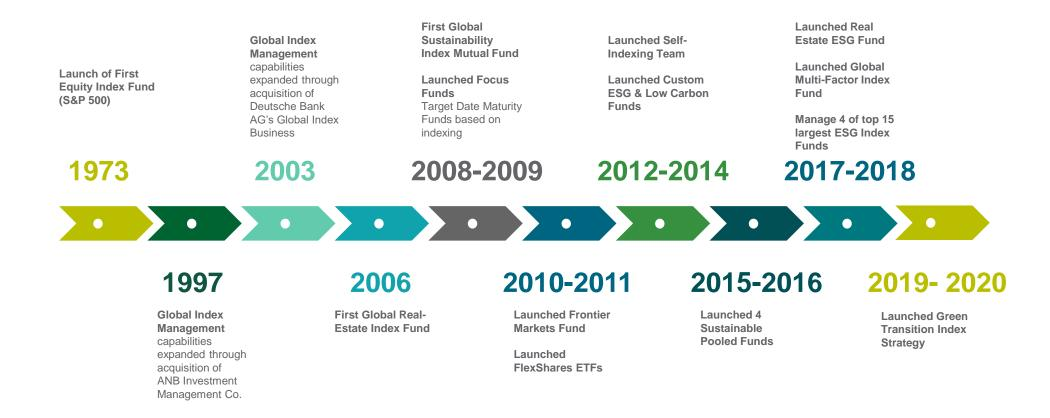
A GLOBAL APPROACH TO EQUITY INDEX MANAGEMENT

As our footprint spans the global marketplace, so does our investment process and approach to managing investment solutions.



Please note that this information reflects current processes and that all steps of the analysis may not be taken for each investment.

NORTHERN TRUST ASSET MANAGEMENT GROWTH AND INNOVATION IN GLOBAL INDEX MANAGEMENT



INDEX EQUITY

Bob Browne, CFA Chief Investment Officer

INDEX EQUITY

Jake Weaver, CFA, CPA Head of Index and Tax Advantaged Equity

PORTFOLIO MANAGEMENT & RESEARCH

Chicago

Brent D. Reeder Head of Index. US

Basit Amin. CFA Senior Portfolio Manager

Robert Anstine Senior Portfolio Manager

Keith Carroll Senior Portfolio Manager

Michael Gleeman, CFA Senior Portfolio Manager

Chris Jaeger Senior Portfolio Manager

Lucy Johnston Senior Portfolio Manager

EQUITY TRADING

Richard A. Vigsnes Head of Trading

Chicago

Peter Driscoll Senior Equity Trader Christopher Ebel, CFA

Senior Equity Trader Sean Finegan, CFA Senior Equity Trader Steve Santiccioli Senior Portfolio Manager

Brendan Sullivan, CFA Senior Portfolio Manager

Alan Aung, CFA Portfolio Manager

Volter Bagriy, CFA Portfolio Manager

Joe Park, CFA, CPA Portfolio Manager

Yair Walny, CFA Portfolio Manager

Walid Karim

Ashish Mehta

Senior Equity Trader

Senior Equity Trader

Senior Equity Trader

Curtis Nass, CFA

Paul Howaniec

Jeffrey J Logan

Equity Trader

Equity Trader

Dionne Milner

Senior Analyst

London

Nicholas Dymond, CFA Head of Index. EMEA

James Amatt Senior Portfolio Manager Josh Fiennes, CFA

Senior Portfolio Manager **Roel Houwer** Portfolio Manager

Hong Kong

Gregory Pasieka, CFA Head of Index, APAC

Masahiro Aikawa, CFA Portfolio Manager

Nigel Tyler Senior Portfolio Manager

Mark Underhill Senior Portfolio Manager

David Crowe Portfolio Manager

Manfred Wong, CFA Portfolio Manager

London

Martin Ekers Manager Equity Trader Peter Hughes

Senior Equity Trader Kerem Onder Senior Equity Trader

Hong Kong

Wilson Har Equity Trader Michael Tan Equity Trader

INVESTMENT STRATEGY

Jim McDonald Chief Investment Strategist

Wouter Sturkenboom, CFA Chief Investment Strategist - EMEA

Daniel Phillips, CFA Senior Investment Strategist

QUANTITATIVE STRATEGIES

Michael R. Hunstad, Ph.D. Head of Quantitative Strategies

INDEX SERVICES

Michael Deverall Head of Index Services

EQUITY SPECIALISTS

Christopher Fronk, CFA, CPA Senior Equity Specialist

Stefanie Hest Senior Equity Specialist

Emily Lawrence Senior Equity Specialist - Sustainable Investing

BUSINESS MANAGEMENT

Ali Bleecker Chief Administrative Officer

RISK MANAGEMENT LEADERSHIP

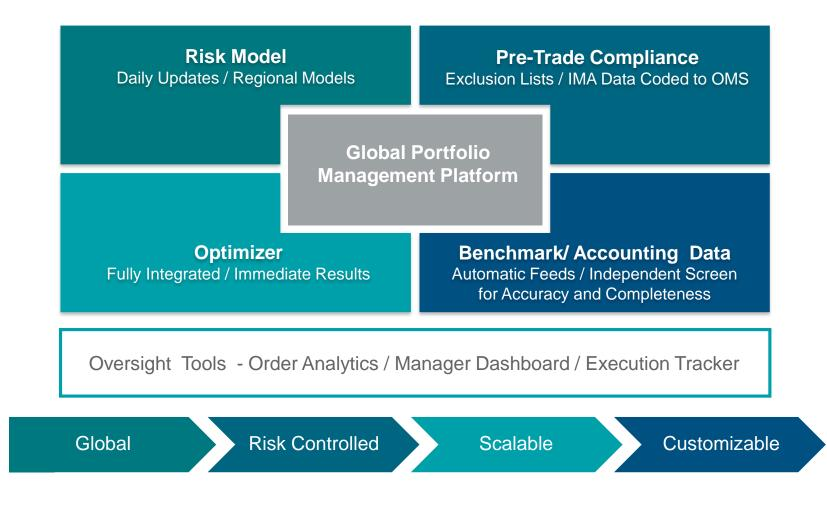
James P. Kane Head of Investment Risk Management

Investment Process



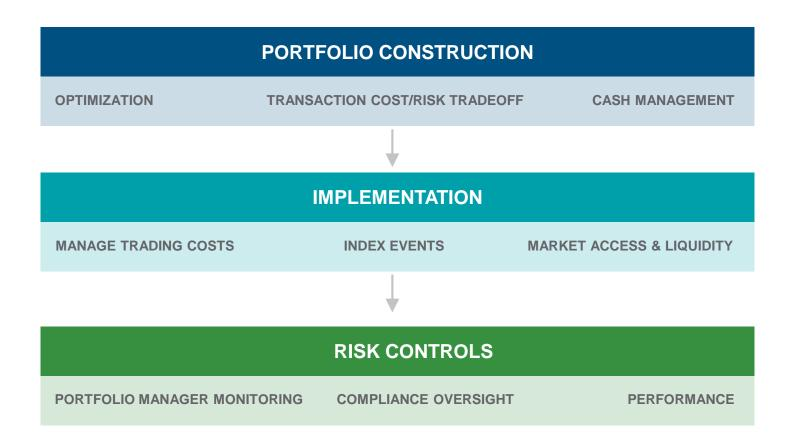
GLOBAL TECHNOLOGY PLATFORM

Sophisticated, consistent, global approach to asset management systems



INVESTMENT PHILOSOPHY & PROCESS

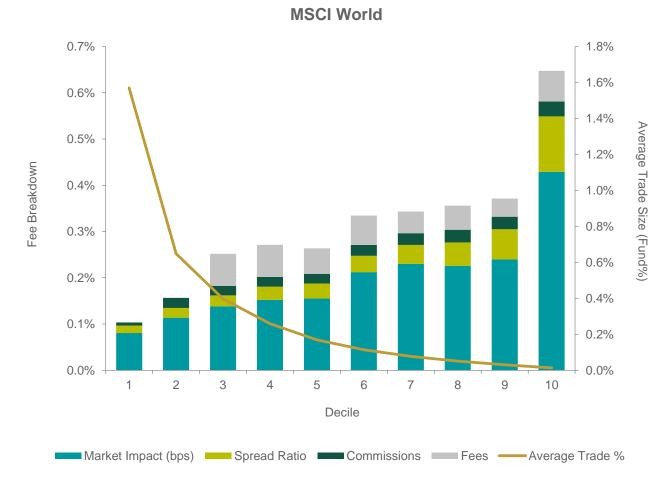
Our investment philosophy is grounded in the belief that to efficiently replicate benchmark characteristics, it is vital to consider liquidity, transaction costs, and risk throughout the investment process.



Please note that this information reflects current processes and that all steps of the analysis may not be taken for each investment.

PORTFOLIO CONSTRUCTION

Optimized portfolios and trades allow our Portfolio Managers to consider the trade-off between transaction costs and risks. We emphasize liquidity in portfolio construction.



Source: NTAM, Bloomberg, MSCI – based on Buy of US500mm As of 12/31/2018

PORTFOLIO CONSTRUCTION

Designed to meet your expectations for efficient and cost effective market exposure

| | | Expected
Tracking
Error
(+/-)* | Stock
Mis-
weights
(+/-) | Country
Exposure
(+/-) | Industry
Exposure
(+/-) | Sector
Exposure
(+/-) |
|-------------------------------|---|---|-----------------------------------|------------------------------|-------------------------------|-----------------------------|
| Replicate
Where | S&P
500 | 0-1 bps | 1 bps | - | 3 bps | 3 bps |
| possible | Russell
2000 | 1-2 bps | 2 bps | - | 5 bps | 5 bps |
| | MSCI
World | 1-2 bps | 1-2 bps | 3 bps | 3 bps | 3 bps |
| | MSCI
Emerging
Market | 5-7 bps | 3 bps | 5 bps | 5 bps | 5 bps |
| Optimize
where
sensible | *Tracking error is
weights. The esti | | | | | |

*Tracking error is an ex-ante prediction of tracking error based on security level optimization and weights. The estimated range is annualized and expressed in basis points for the purpose of comparison. Actual/Experienced tracking error can deviate significantly based on, but not limited to, securities lending impact, foreign exchange, cash drag, futures, sampling efficiency, transaction costs.

MULTI-DIMENSIONAL RISK OVERSIGHTS

Continuous process examining portfolio risk, performance attribution and compliance.

Daily Reviews

Portfolio Management Team

- Observe projected tracking error
- Evaluate positioning, risks and costs
- Monitor changes in index constituents and characteristics
- System validation of holdings versus guidelines, in real time
- Conduct pre-trade compliance

Compliance Team

- OMS Systems examine holdings vs. guidelines
- Conduct post-trade compliance

Ongoing Reviews

Investment Governance Committee (Quarterly)

- Consists of senior investment and risk professionals across firm
- Review performance results and peer group
- Review investment strategy decisions and governance

Asset Management Risk Committee (Monthly)

- Oversight and monitoring of investment, operational and regulatory risks
- Key members include Chief Risk Officer, Chief Compliance Officer and Chief Investment Officer

NORTHERN TRUST EQUITY TRADING PLATFORM

Leading market participant with global reach in Equities, Currencies, and Futures across Developed, Emerging, and Frontier markets.



- Global trading team with 24/6 pass the book infrastructure between dedicated dealing teams in Chicago, London, and Hong Kong
- Straight through electronic order processing from portfolio management origination to trade allocation and settlement



- Competitive explicit trading costs in all markets.
- Executes with understanding and optimal blend of opportunity cost and market impact

Appendix



STEWARDSHIP - PRINCIPLES AND POLICIES

We have tailored policies targeted at upholding engagement and proxy voting in the best interest of stakeholders and clients.

| NORTHERN TRUST | | | |
|--|--|---|--|
| SUSTAINABLE
INVESTING
PHILOSOPHY | | | NORTHERN TRUST
ASSET MANAGEMENT
ENGAGEMENT POLICY |
| (c) calles of opportunity that agriculture is involvementation
and a state improve growthan involves of the dataset of
any statementary states involves that state the context
introgeneous in the state is an a provider transmic contextury. | 66
July franken Trady on
July and an anti- | | Since 1000. Storbern Trust Aner/Management has been
quaded by warprinciples of service, separate and integrity |
| For align on francisco milli de la provincia) destri a company)
For align on francisco milli de la sinúarior al principle el conschedello,
realing de mante el francisco portacione minero componentario de | in the second manufacture of the second seco | T NORTHERN TRUST | At Norman's hout hause the designments, one permany deputition as an abate
managed or to so many form water to not a charm, this deputition applicable
at it is a insertion introduced and account, including ownings as anguments |
| alify or some parameterizer man den een sake. On informatie er
naakslede eraning advært folgen her de breg verderste forskenne er
in dene och de advisiter informatien er de advis gibbal anterenen,
osahle general anteret instanten, vellgenerad ereneren bened,
osahle erang anteret instanten, vellgenerad erengen bester som
osahle erange | produce control of an and a declares,
marking and a declares. | PROTY VOTRIG POLICES, PROCEEKIRES AND GUERLENES | Previous and impaging settle company managements and previous de all instrumes
Repriment Total Acquet Management provide and the left of an effect and the
finite particular companies and an all analysis and any and the company
finite particular companies and an all analysis of the analysis and and an
all and any methods and an an and methods to the company, exemination
and and particular and immersion. |
| ni sensemen analysis analog parani na majar nel lair paranan menapar
n na darip operatera ani amangin planting, na anita a miajata na
n | formation and term | 13133018 | this poolsy is already well to provide guidance for expansions with any
strateging we are investigated of our formal of our format. |
| iteritaal termanaging konan terbahal ar ternanen Sumahadik termaing it
sanal-terden philosophy daa petiterenanal, sanal petit generation analysis
ar hala miligiaa misis terpapateurum apprisedente (generation terg | enaler di manos melanyaket
versionarises erangs
melaner son lande mangartem. | | GOVERNMENT AND OVERSIGHT |
| pantata in tinfasing maanan manganan ia hispa.
Kaadan tertemung astalant peanon biaa as loonas talan | | | Northern Track New Yorking Committee is registration for exempts of the
Northern Frank New Minisperson Signportant Refs. |
| rhan managalahen), olea taeleessan pindisisa sehejaap ne somess
Hini meriapal protij, dag sakisad or tegates ataenalikanska sei meli-
n aponatoral and inserial-tid. Withinsaging ache menantena et son | | | TROOPE AND DELECTIVES FOR ENGAGEMENT |
| magnata dang terdan agara berasingkai magna benga interasi
menten and agarang terdan dinang dinang dinang dinang dinang
senarting di Tempi nang a segara adalah sebarang ang dinan-
senarting di Tempi nang asagan dinang di Selarang
metergana amberganam menunakak agamatan, teru adalah sebar
metergana amberganam menunakak agamatan, teru adalah sebar
menungkai meterganam | | | No constant or populariaria to la an di construction popularizzatione and interesse
comparison de stationaria antità spoli i conscionanza del statuto estatuto
di constituire constituire atti estatutado tang tante calas costitato. |
| | | These policies and percentures (and the podelines that follow) apply to the voting of persists by
Mariness True Corporation atlikance ("Monthess True") for accounts one which Monthess Truet
has been guarant proce voting discretion. | |
| | | NTAC 3NG 20 | Avertise point a formal that |

STEWARDSHIP THEMES

The themes and priorities align with industry reporting frameworks such as TCFD and SASB

| | ب | CLIMATE CHANGE | NATURAL RESOURCE
MANAGEMENT | WASTE, RECYCLING AND
BIODIVERSITY | | |
|------|--------------------------|---|-----------------------------------|--------------------------------------|--|--|
| | nen | Greenhouse gas emissions | | | | |
| | uuo | reductions | Water scarcity, use and pollution | Pollution and waste management | | |
| | Environment | TCFD-based disclosure | Deforestation | Recycling opportunities | | |
| | | Strategic alignment to 2° or below | Sustainable food and agriculture | Biodiversity impacts | | |
| | | HUMAN RIGHTS | HUMAN CAPITAL MANAGEMENT | CONDUCT, CULTURE & ETHICS | | |
| | Social | Modern slavery | Occupational health and safety | Fraud and bribery | | |
| (| So | Child labour | Diversity and inclusion | Employee engagement | | |
| | | Community rights | Recruitment and retention | Product safety | | |
| | a | BOARD COMPOSITION AND | COMPENSATION SHAREHOLDER | | | |
| | ů
L | EFFECTIVENESS | RIGHTS | SHAREHOLDER RIGHTS | | |
| | Governance | Independence | Pay for performance alignment | Shareholder responsiveness | | |
| | ŇOE | Structure and attentiveness | Disclosure | Proxy access | | |
| | Ŭ | Diversity | | One share one vote | | |
| | تد
کە | RISK MANAGEMENT | BUSINESS STRATEGY | | | |
| × | Management &
Strategy | Financial prudence | Analysis of opportunities | | | |
| Risk | nagemer
Strategy | Enterprise risk management | Scenario planning | | | |
| | Mar | Independence of external auditor | Business purpose and mission | | | |

ENGAGEMENT ON OBJECTIVES

Our stewardship model includes time-bound discussions with investee companies on prespecified objectives that are viewed as being in the long-term interest of investors.

| Prioritize Topics | EXEC | UTIVE
PENSATION
E FOR PROXY | Protect and |
|--|---|--|--|
| Establish Expectations in Written Guidance | VOTIN
ENGA | GEMENTS | |
| Engage | car dialog
and ethans
Annet Man
and Man
di angelan
di angelan
magangta
magangta
di paman
di
papanan
di
papanan
di
papanan | GUIDANCE ON
CLIMATE-RELATED
DISCLOSURES | |
| Monitor Progress | Sancara
Sancara
Papanin
Papanin
Sancara
Sancara
Sancara
Sancara
Sancara
Sancara
Sancara
Sancara
Sancara
Sancara
Sancara
Sancara
Sancara
Sancara
Sancara
Sancara
Sancara
Sancara
Sancara
Sancara
Sancara
Sancara
Sancara
Sancara
Sancara
Sancara
Sancara
Sancara
Sancara
Sancara
Sancara
Sancara
Sancara
Sancara
Sancara
Sancara
Sancara
Sancara
Sancara
Sancara
Sancara
Sancara
Sancara
Sancara
Sancara
Sancara
Sancara
Sancara
Sancara
Sancara
Sancara
Sancara
Sancara
Sancara
Sancara
Sancara
Sancara
Sancara
Sancara
Sancara
Sancara
Sancara
Sancara
Sancara
Sancara
Sancara
Sancara
Sancara
Sancara
Sancara
Sancara
Sancara
Sancara
Sancara
Sancara
Sancara
Sancara
Sancara
Sancara
Sancara
Sancara
Sancara
Sancara
Sancara
Sancara
Sancara
Sancara
Sancara
Sancara
Sancara
Sancara
Sancara
Sancara
Sancara
Sancara
Sancara
Sancara
Sancara
Sancara
Sancara
Sancara
Sancara
Sancara
Sancara
Sancara
Sancara
Sancara
Sancara
Sancara
Sancara
Sancara
Sancara
Sancara
Sancara
Sancara
Sancara
Sancara
Sancara
Sancara
Sancara
Sancara
Sancara
Sancara
Sancara
Sancara
Sancara
Sancara
Sancara
Sancara
Sancara
Sancara
Sancara
Sancara
Sancara
Sancara
Sancara
Sancara
Sancara
Sancara
Sancara
Sancara
Sancara
Sancara
Sancara
Sancara
Sancara
Sancara
Sancara
Sancara
Sancara
Sancara
Sancara
Sancara
Sancara
Sancara
Sancara
Sancara
Sancara
Sancara
Sancara
Sancara
Sancara
Sancara
Sancara
Sancara
Sancara
Sancara
Sancara
Sancara
Sancara
Sancara
Sancara
Sancara
Sancara
Sancara
Sancara
Sancara
Sancara
Sancara
Sancara
Sancara
Sancara
Sancara
Sancara
Sancara
Sancara
Sancara
Sancara
Sancara
Sancara
Sancara
Sancara
Sancara
Sancara
Sancara
Sancara
Sancara
Sancara
Sancara
Sancara
Sancara
Sancara
Sancara
Sancara
Sancara
Sancara
Sancara
Sancara
Sancara
Sancara
Sancara
Sancara
Sancara
Sancara
Sancara
Sancara
Sancara
Sancara
Sancara
Sancara
Sancara
Sancara
Sancara
Sancara
Sancara
Sancara
Sancara
Sancara
Sancara
Sancara
Sancara
Sancara
Sancara
Sancara
Sancara
Sancara
Sancara
Sancara
Sancara
Sancara
Sancara
Sancara
Sancara
Sancara
Sancara
Sancara
Sancara
Sancara
Sancara
Sancara
Sancara
Sancar | Restrictions To and Association of the and Association of the Associat | R. He (inclusion) all Materials R. He (inclusion) all Materials (27) (inclusion) all Materials (27) (inclusion) and the all Materials |
| Evaluate | ang ten | per bertansen. These designed address approved publicles to
mension expression of the sector of the sector designment
adjustments on the product designment the designment
adjustment for the design adjustment to the sector designment
and the sector design adjustment adjustment adjustment
and the sector designment adjustment adjustment
adjustment the sector designment adjustment
between the sector designment adjustment
adjustment adjustment adjustment
adjustment adjustment adjustment
adjustment adjustment adjustment
adjustment adjustment adjustment adjustment
adjustment adjustment adjustment
adjustment adjustment adjustment
adjustment adjustment adjustment
adjustment adjustment
adjustment adjustment
adjustment adjustment
adjustment adjustment
adjustment
adjustment
adjustment
adjustment
adjustment
adjustment
adjustment
adjustment
adjustment
adjustment
adjustment
adjustment
adjustment
adjustment
adjustment
adjustment
adjustment
adjustment
adjustment
adjustment
adjustment
adjustment
adjustment
adjustment
adjustment
adjustment
adjustment
adjustment
adjustment
adjustment
adjustment
adjustment
adjustment
adjustment
adjustment
adjustment
adjustment
adjustment
adjustment
adjustment
adjustment
adjustment
adjustment
adjustment
adjustment
adjustment
adjustment
adjustment
adjustment
adjustment
adjustment
adjustment
adjustment
adjustment | Marcine La Construction Construction
comparison and a construction of a construction
of the construction of the construction of the construction
of the construction of the construction of the construction
of the construction of the construct |
| Take Voting Action | | exercisi "Tra province an exercision" of exercisi registry and other theory
exercision of exercision of exercision of exercision of exercision
of exercision of exercision of exercision of exercision of exercision
of exercision of exercision of exercision of exercision of exercision
of exercision of exercision of exercision of exercision of exercision
of exercision of exercision of exercision of exercision of exercision
of exercision of exercision of exercision of exercision of exercision
of exercision of exercision of exercision of exercision of exercision of exercision
of exercision of exercision of exercision of exercision of exercision of exercision
of exercision of exercision of exercision of exercision of exercision of exercision
exercision of exercision of exercision of exercision of exercision of exercision of
exercision of exercision of exercision of exercision of exercision of exercision of
exercision of exercision of exercision of exercision of exercision of exercision of
exercision of exercision of exercision of exercision of exercision of exercision of
exercision of exercision of exercision of exercision of exercision of exercision of
exercision of exercision of exercision of exercision of exercision of exercision of
exercision of exercision of exercision of exercision of exercision of exercision of
exercision of exercision of
exercision of exercision of | and a second |

NTAM COLLABORATIVE ENGAGEMENTS

To maximize the scope of impact, we engage through a variety of mechanisms and partnerships. Collaborative engagements tend to entail a partnership of asset owners and managers with similar long-term sustainability views. They are conducted with the weight of the group's pooled assets, and can be an effective tool for underscoring the relevance and importance of issues.



NTAM has three leadership roles: Valero, Glencore, National Grid

Group member of Exxon, Boeing, BHP, Shell, BP, GE, GM, CEZ and PGE





Investor Advisory Group

Standards Advisory Group



Engagement campaign with social media companies on management of violent content

PROXY VOTING

We advocate for strong corporate governance practices that we believe will create and sustain long-term value for our clients.

Governance Focus-

| Board Composition | Board Structure | Contested Director
Elections | Shareholder Rights | Compensation | Mergers &
Acquisitions | Board and Audit
Accountability |
|---|--|--|---|---|---|---|
| May oppose incumbent
directors serving on
nominating committee
where concerns arise
as to the composition
of the board (skills,
independence, tenure,
etc).
May oppose director
nominees who are
CEO and sit on more
than two public boards,
or who are non-CEO
and sit on more than
four public boards.
May oppose incumbent
director nominees who
attend fewer than 75%
of board and board-
committee meetings for
two consecutive years. | Expect principal board
committees (audit,
compensation,
nomination and
governance) to be
comprised solely of
independent directors;
and the board be
comprised of a majority
independent directors.
Support an annual
election of directors
over staggered board
structure.
Support appointment
of a lead independent
director where role of
board chair is filled by
non-independent
director. | Evaluate case-by-
case, considering: Long-term financial
performance of the
target company
relative to peers; Management's
track record; Qualifications of
director nominees
(both slates); Evaluation of each
side's objectives,
goals and potential
motivations; and Stock ownership
positions. | AMENDED: Support
shareholder right to
call special meetings.
Support proxy access.
Support elimination of
supermajority vote
standards to approve
charter and bylaw
amendments
Support shareholder
proposals that ask a
company to submit its
poison pill for
shareholder
ratification. | Generally supportive of
annual frequency of
advisory votes on
executive
compensation.
Examine advisory
votes concerning the
compensation of
named executive
officers on a case-by-
case basis, taking into
account pay structure
in relation to firm
performance,
problematic
governance practices,
and the company's
overall transparency
and level of
responsiveness to
shareholder concerns. | Evaluates case-by-case, considering: Anticipated financial and operating benefits; Offer Price (cost vs. premium); Prospects of the combined companies; How the deal was negotiated; and Changes in corporate governance and their impact on shareholder rights. | May oppose auditor
ratification or re-
election of incumbent
members of audit
committee if non-audit
fees are excessive in
relation to audit-fees.
May oppose one or
more directors where
the board of directors
has failed to
adequately respond to:
• majority approved
shareholder
proposal; or
• failed management
proposal on
executive
compensation;
May oppose one or
more directors for
failing to adequately
guard against or
manage ESG risks. |

PROXY VOTING

We generally encourage reporting that is not unduly costly or burdensome and which does not place the company at a competitive disadvantage, but which provides meaningful information to enable shareholders to evaluate the impact of the company's environmental, social and governance policies and practices on its financial performance.

| Environmental
Impact | GHG Emissions
and Fracturing | Energy Efficiency | Product Safety &
Animal Welfare | Diversity | Equal Employment
Opportunity | Corporate
Sustainability | | |
|--|--|--|--|---|--|---|--|--|
| Support requests for
increased disclosure
regarding the
environmental impact
of a company's
operations and
products and initiatives
to curtail these risks. | Support disclosure
concerning the
emission of
greenhouse gasses
and the use of
fracturing in connection
with the extraction of
natural gasses.
Support adoption of
GHG reduction targets
from products and
operations where
companies are at
higher risk. | Support issuance of
reports by a company
detailing its energy
efficiency plans. | Support reporting or
assessment of the
safety of a company's
products and services
and efforts to promote
their safe use.
Support disclosure and
reporting regarding
animal treatment
issues that may impact
a company's
operations and
products, especially in
relation to food
production. | Support requests that
a company take
reasonable steps to
ensure women and
minority candidates are
in the pool from which
board nominees are
chosen or that request
that women and
minority candidates are
routinely sought as
part of every board
search the company
undertakes.
May oppose incumbent
directors serving on
nominating committee
where concerns arise
as to the diversity of
the board. | Support proposals
advocating the
elimination of
workplace
discrimination based
on sexual orientation
or gender identity.
Support disclosure and
reporting regarding
workforce diversity and
diversity initiatives. | Support the issuance
of corporate
sustainability reports.
Support increased
disclosure of a
company's policies and
procedures for
managing and
mitigating risks related
to cyber security and
data privacy.
Support increased
disclosure on a
company's supply
chain policies and
practices and its
management of related
risks on a case-by-
case basis.
NEW: Support
proposals to publish
political or lobbying
contributions | | |

Environmental and Social Focus-

USING A VEHICLE THAT SUITS YOUR NEEDS

Choosing the right vehicle can be as important as choosing the right benchmark. We offer a wide range of vehicles and can work with you to determine which one is right for you.



EMERGING MARKET INVESTMENT SOLUTIONS

FAST FACTS

Approximately \$30 Billion of emerging markets (EM) AUM¹

15 years of expertise with emerging markets

Managing over 40 EM countries (Including frontier markets)

Scaled funds with daily liquidity

OUR ADVANTAGE

Unique approach focused on managing critical risks within the asset class; operational, regulatory/sovereign/market risks and transaction costs.

Pioneering advanced governance screening for emerging market equities

Innovative solutions that extend beyond traditional markets, offering a thoughtful solution to Frontier Markets

OVERVIEW OF EMERGING MARKET CAPABILITIES



Represents total assets managed by Northern Trust as of 12/31/2019. ¹All data as of December 31, 2019, unless otherwise noted.

GLOBAL REAL ESTATE INVESTMENT SOLUTIONS

FAST FACTS

Over \$9 Billion in AUM1 12 years of expertise Managing in 40 countries 11 Daily Valued Commingled Funds

OUR ADVANTAGE

Unique approach focused on managing critical risks within the asset class; operational, regulatory/sovereign/market risks and transaction cost.

Pioneering advanced ESG screens for real estate equities

Innovative solutions that include quantitative designs

OVERVIEW OF GLOBAL REAL ESTATE CAPABILITIES



Represents total assets managed by Northern Trust as of 12/31/2019. ¹All data as of December 31, 2019, unless otherwise noted.

SUSTAINABLE INVESTING

Innovative solutions across the spectrum of ESG criteria and using quantitative strategies seeking to achieve competitive risk-adjusted returns

FAST FACTS

\$106.6 Billion AUM¹

PRI A+ Rated for Strategy and Governance, member since 2009

Manage 3 of the top 10 largest ESG index funds $globally^2$

OUR ADVANTAGE

Three decades of expertise and innovation

Robust platform of pioneering investment strategies across equities, fixed income, and REITs

Multidimensional approach integrating sustainable investing objectives, investment acumen and stewardship for long term value creation

OUR SPECTRUM OF ESG CAPABILITIES SOLUTIONS



Proxy Voting Policies & Engagement

Represents total assets managed by Northern Trust as of 09/30/20. Gross returns

¹ All data as of September 30, 2020, unless otherwise noted.

² Source: eVestment. Data as of March 31, 2020. Universe for comparison consists of 63 total passive equity products within "All ESG Universe".

³ Best-in-class ESG is industry terminology referring to an investment approach that selects companies that are leaders in implementing ESG.

Past performance is no guarantee of future results. Index performance returns do not reflect any management fees, transaction costs or expenses. It is not possible to invest directly in any Index.

northerntrust.com | © 2020 Northern Trust

IMPORTANT INFORMATION

The information contained herein is intended for use with current or prospective clients of Northern Trust Investments, Inc. The information is not intended for distribution or use by any person in any jurisdiction where such distribution would be contrary to local law or regulation. Northern Trust and its affiliates may have positions in and may effect transactions in the markets, contracts and related investments different than described in this information. This information is obtained from sources believed to be reliable, and its accuracy and completeness are not guaranteed. Information does not constitute a recommendation of any investment strategy, is not intended as investment advice and does not take into account all the circumstances of each investor. Opinions and forecasts discussed are those of the author, do not necessarily reflect the views of Northern Trust and are subject to change without notice.

This report is provided for informational purposes only and is not intended to be, and should not be construed as, an offer, solicitation or recommendation with respect to any transaction and should not be treated as legal advice, investment advice or tax advice. Recipients should not rely upon this information as a substitute for obtaining specific legal or tax advice from their own professional legal or tax advisors. References to specific securities and their issuers are for illustrative purposes only and are not intended and should not be interpreted as recommendations to purchase or sell such securities. Indices and trademarks are the property of their respective owners. Information is subject to change based on market or other conditions.

All securities investing and trading activities risk the loss of capital. Each portfolio is subject to substantial risks including market risks, strategy risks, adviser risk and risks with respect to its investment in other structures. There can be no assurance that any portfolio investment objectives will be achieved, or that any investment will achieve profits or avoid incurring substantial losses. No investment strategy or risk management technique can guarantee returns or eliminate risk in any market environment. Risk controls and models do not promise any level of performance or guarantee against loss of principal. Any discussion of risk management is intended to describe Northern Trust's efforts to monitor and manage risk but does not imply low risk.

Past performance is no guarantee of future results. Performance returns and the principal value of an investment will fluctuate. Performance returns contained herein are subject to revision by Northern Trust. Comparative indices shown are provided as an indication of the performance of a particular segment of the capital markets and/or alternative strategies in general. Index performance returns do not reflect any advisory fees, transaction costs or expenses. It is not possible to invest directly in any index. Performance returns are reduced by investment management fees and other expenses relating to the management of the account. Performance returns contained herein include reinvestment of dividends and other earnings, transaction costs, and all fees and expenses other than investment management fees, unless indicated otherwise. Gross performance returns do not reflect the deduction of investment advisory fees and returns will therefore be reduced by these and any other expenses occurred in the management of the account. For additional information on fees, please refer to Part 2a of the Form ADV or consult a Northern Trust representative.

Forward-looking statements and assumptions are Northern Trust's current estimates or expectations of future events or future results based upon proprietary research and should not be construed as an estimate or promise of results that a portfolio may achieve. Actual results could differ materially from the results indicated by this information.

If presented, hypothetical portfolio information provided does not represent results of an actual investment portfolio but reflects representative historical performance of the strategies, funds or accounts listed herein, which were selected with the benefit of hindsight. Hypothetical performance results do not reflect actual trading. No representation is being made that any portfolio will achieve a performance record similar to that shown. A hypothetical investment does not necessarily take into account the fees, risks, economic or market factors/conditions an investor might experience in actual trading. Hypothetical results may have under- or over- compensation for the impact, if any, of certain market factors such as lack of liquidity, economic or market factors/conditions. The investment returns of other clients may differ materially from the portfolio portrayed. There are numerous other factors related to the markets in general or to the implementation of any specific program that cannot be fully accounted for in the preparation of hypothetical performance results. The information is confidential and may not be duplicated in any form or disseminated without the prior consent of Northern Trust.

This information is intended for purposes of Northern Trust marketing of itself as a provider of the products and services described herein and not to provide any fiduciary investment advice within the meaning of Section 3(21) of the Employee Retirement Income Security Act of 1974, as amended ("ERISA"). Northern Trust is not undertaking to provide impartial investment advice or give advice in a fiduciary capacity to the recipient of these materials, which are for marketing purposes and are not intended to serve as a primary basis for investment decisions. Northern Trust and its affiliates receive fees and other compensation in connection with the products and services described herein as well as for custody, fund administration, transfer agent, investment products and firms that may be the subject of or become associated with the services described herein.

Northern Trust Asset Management is composed of Northern Trust Investments, Inc. Northern Trust Global Investments Limited, Northern Trust Fund Managers (Ireland) Limited, Northern Trust Global Investments Japan, K.K, NT Global Advisors Inc., 50 South Capital Advisors, LLC and investment personnel of The Northern Trust Company of Hong Kong Limited, Belvedere Advisors LLC and The Northern Trust Company.

© 2020 Northern Trust Corporation. Head Office: 50 South La Salle Street, Chicago, Illinois 60603 U.S.A.



NORTHERN TRUST



DISCUSSION SHEET

ITEM #C11

Topic:Private Asset Cash Flow Projection Update

Portions of the discussion under this topic may be closed to the public under the terms of Section 551.072 of the Texas Government Code.

Discussion: Staff will provide the quarterly update on the private asset cash flow projection model first discussed at the February 2018 Board meeting. The cash flow model projects estimated contributions to, and distributions from, private assets through the end of 2023. These estimates are intended to assist the Board in evaluating the expected time frame to reduce DPFP's exposure to these assets and the implications for the public asset redeployment, overall asset allocation, and expected portfolio risk and return.

Regular Board Meeting – Thursday, January 14, 2021



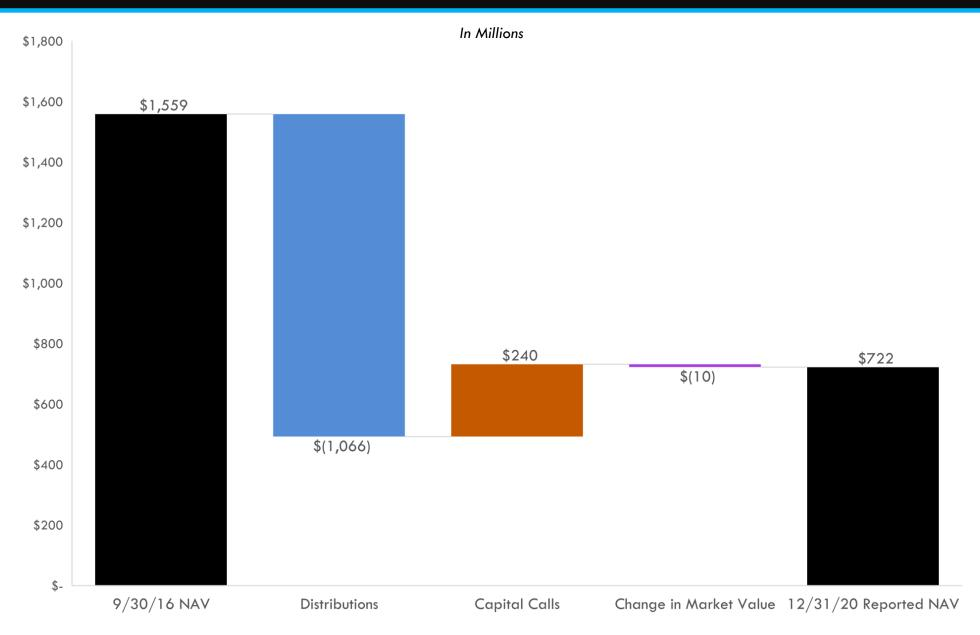
Quarterly Private Asset Cash Flow Projection Update January 14, 2021

Private Asset Cash Flow Projections

Methodology Review

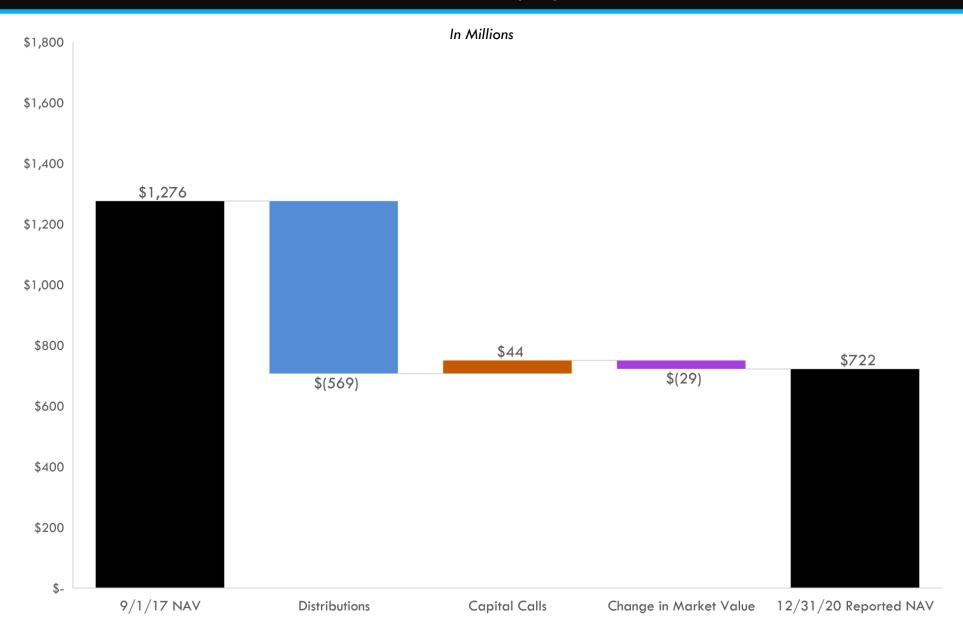
- Staff estimates capital calls and cash distributions from the Private Asset portfolio, built up by individual asset.
- DPFP has more control over direct investments in Real Estate and Natural Resources, therefore should have more accuracy in forecasting cash flows based on planned sales. Private Equity fund investments are controlled by GP's, therefore DPFP has little or no control over outcome – Staff incorporates GP insights but often uses an even distribution schedule over 2-4 years with these investments.
- Cash flow estimates are inherently imprecise as they are often subject to events & forces outside of the manager's control. There is even less certainty now in the projections given recent market volatility. Many inprocess sales have been put on hold.

Private Asset Bridge Chart – Since 9/30/16



Numbers may not foot due to rounding.

Private Asset Bridge Chart – Since 9/1/17 (New Board Formation)



Numbers may not foot due to rounding.

Private Asset Quarterly Cash Flows – Q4 2020

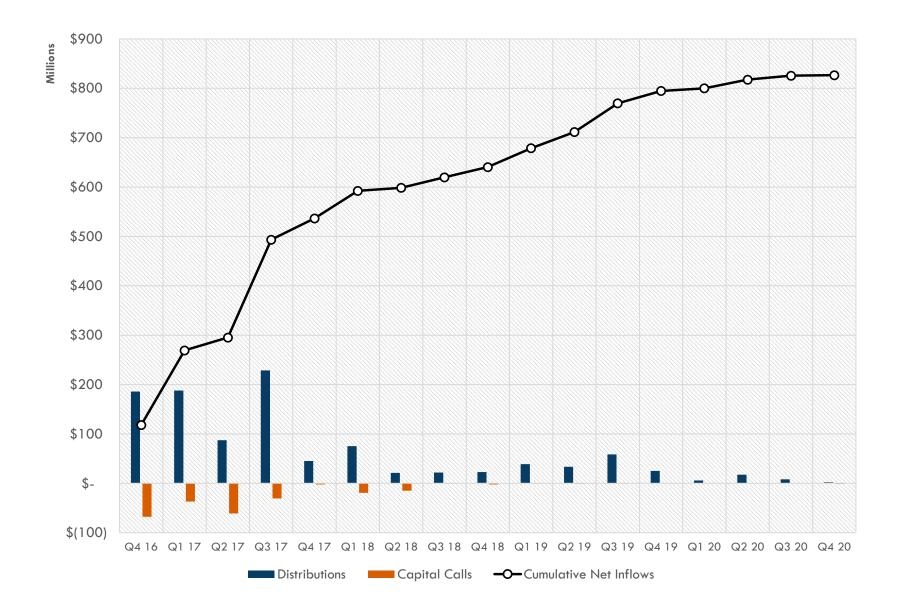
| TOTAL CAPITAL CALLS & CO | \$1,224,729 | |
|--------------------------|----------------------------|-----------|
| | | |
| Lone CRA Bridge Loan | Initial Funding | \$550,000 |
| BTG | South Africa Capital Call | \$396,000 |
| TRG AIRRO | Capital Call | \$166,586 |
| Industry Ventures IV | Capital Call | \$72,143 |
| Hearthstone | Spring Valley Capital Call | \$40,000 |

| TOTAL DISTRIBUTIONS | | \$2,226,102 |
|------------------------------|-------------------------|-------------|
| | | |
| Hancock | Agriculture Income | \$1,500,000 |
| Forest Investment Associates | Timber Income | \$200,000 |
| L&B | Kings Harbor Income | \$337,596 |
| Riverstone | Fund Distribution | \$181,353 |
| Yellowstone | Final Cash Distribution | \$7,153 |

2020 Actual vs. Projected Private Asset Cash Flows

| Private Asset Cash Net Inflows | 2020 Actual | 2020 Projected | Notes: |
|--------------------------------|-------------|----------------|---|
| Private Asset total | 31,971,200 | 181,996,128 | |
| Private Equity total | 340,154 | 9,482,205 | Planned portfolio company sales did not occur. |
| Private Debt total | 2,337,470 | 6,418,787 | Lower amount of distributions from Riverstone & Highland than projected. |
| Infrastructure total | (519,242) | 6,477,131 | Capital calls occurred with no distributions. Asset sales did not occur as projected across all Infra funds. |
| Natural Resources total | 3,754,000 | 15,558,976 | Timber sales did not occur in 2020 as sales processes delayed due to COVID. |
| Real Estate total | 26,058,818 | 144,059,029 | Several planned asset sales delayed due to COVID. Sizable proceeds expected on sales under contract in Q1 2021. |

Private Asset Quarterly Cash Flows – Since 9/30/16

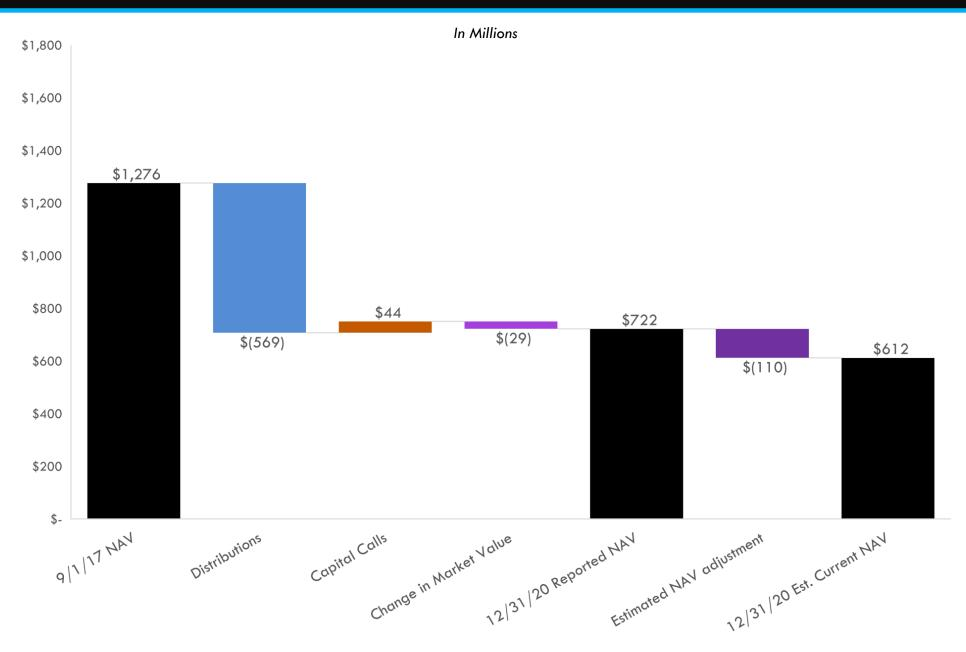


Private Asset Lagged NAV Adjustment

- Due to a lag in the reporting of private market valuations, the <u>"Reported NAV"</u> (DPFP carrying value as of 12/31/20 based on most recent statements reported to JPM) on many Private Markets is stale and based on 2019 values or 2020 statements that have not been adjusted for changes in market value. Due to 2020 market volatility, these reported NAVs may not represent a realistic picture of current market values.
- In order to get a more accurate and real-time picture of asset allocation and future distribution activity, Staff
 estimated Private Market values by selectively discounting/increasing the reported NAVs on asset-by-asset
 basis <u>("Estimated Current NAV")</u>. Heavier discounts were applied to Private Equity assets with energy and
 energy services exposure.
 - In cases where DPFP has received updated valuations in 2020 that reflect the current market environment, values have typically dropped 10-20% and we have removed any additional market value adjustments.
 - The model assumes no investment growth from the Current NAV.
 - The current blended market value adjustment of 15.2% compares with an adjustment of 30.4% in April 2020.

| | Reported | Market Value | Estimated |
|----------------------|--------------|--------------|-------------|
| | (Lagged) NAV | Adjustment | Current NAV |
| Private Equity | 197,572,780 | -24.7% | 148,758,457 |
| Private Debt | 5,584,730 | 0.0% | 5,584,730 |
| Infrastructure | 43,706,559 | 0.0% | 43,706,559 |
| Natural Resources | 125,781,815 | -4.5% | 120,182,648 |
| Real Estate | 349,309,193 | -15.9% | 293,644,675 |
| TOTAL PRIVATE ASSETS | 721,955,077 | -15.2% | 611,877,069 |

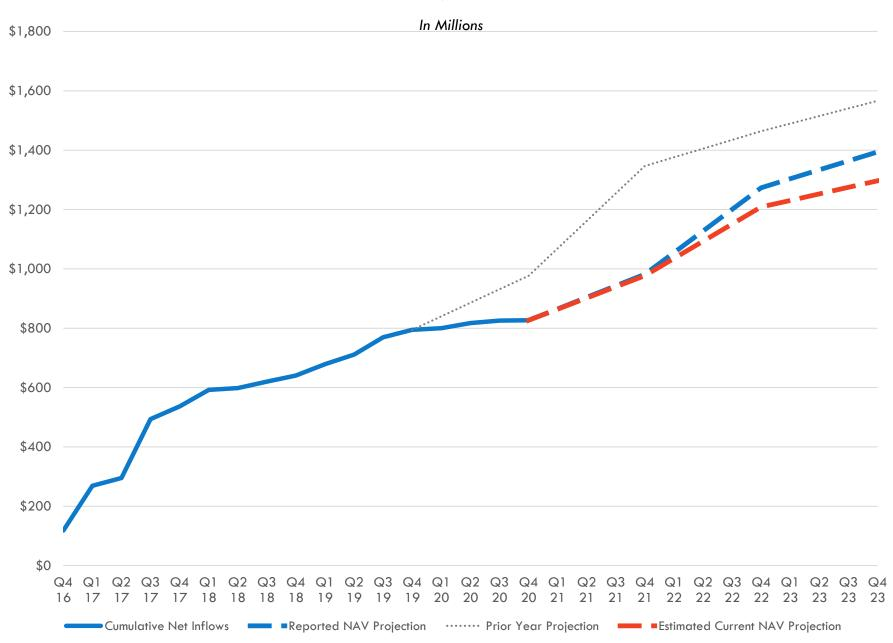
Private Asset Lagged NAV Adjustment



Numbers may not foot due to rounding.

Cumulative Actual and Projected Private Asset Net Inflows

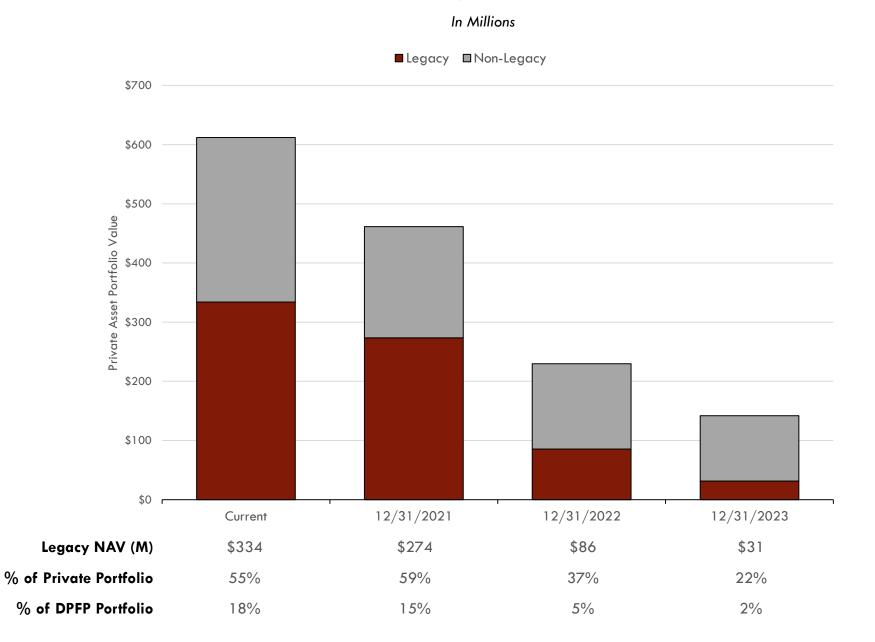
Private asset cash flow projections are based on either in-process/planned sales, if available, or a gradual disposition through 2023.



10

Est. Current NAV - Private Asset Disposition Timeline & Composition

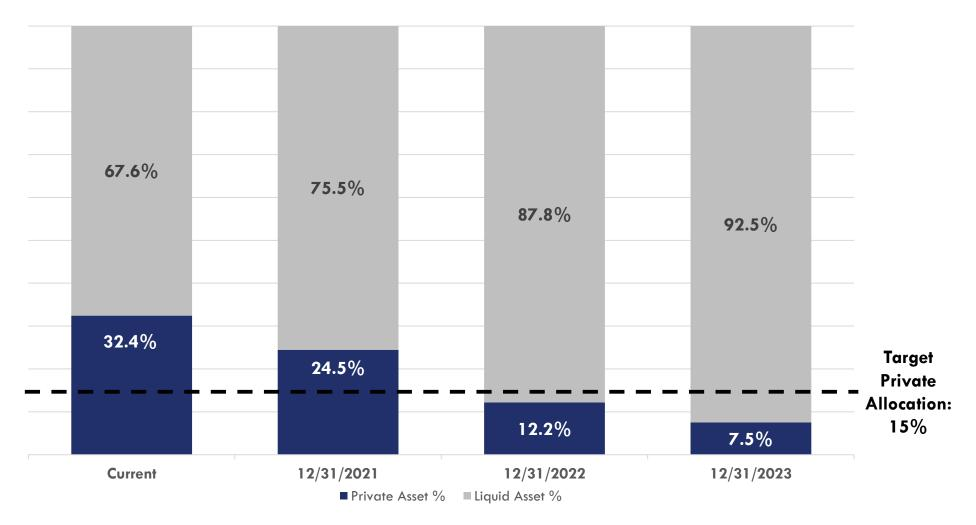
Private asset cash flow projections are based on either in-process/planned sales, if available, or a gradual disposition through 2023.



Est. Current NAV - Private Asset Allocation

Private asset cash flow projections are based on either in-process/planned sales, if available, or a gradual disposition through 2023.

Assumes 100% of private asset proceeds are reinvested into liquid investments and flat fund NAV





ITEM #C12

| Topic: | Real Estate Overview |
|-------------|---|
| | Portions of the discussion under this topic may be closed to the public under the terms of Section 551.072 of the Texas Government Code |
| Discussion: | Staff will provide an overview of the asset and a review of the strategy for Vista Ridge 7 managed by Bentall Kennedy, Kings Harbor managed by L&B, and Museum Tower, which is internally managed by staff. |



ITEM #C13

Topic:Lone Star Investment Advisors Update

Portions of the discussion under this topic may be closed to the public under the terms of Section 551.071 of the Texas Government Code.

Discussion: Investment Staff will update the Board on recent performance, operational, and administrative developments with respect to DPFP investments in funds managed by Lone Star Investment Advisors.



ITEM #C14

Topic:Legal issues - In accordance with Section 551.071 of the Texas Government
Code, the Board will meet in executive session to seek and receive the
advice of its attorneys about pending or contemplated litigation or any
other legal matter in which the duty of the attorneys to DPFP and the
Board under the Texas Disciplinary Rules of Professional Conduct clearly
conflicts with Texas Open Meeting laws.

Discussion: Counsel will brief the Board on these issues.



ITEM #C15

Topic:Executive Director 2021 Objectives

Portions of the discussion under this topic may be closed to the public under the terms of Section 551.074 of the Texas Government Code.

Discussion: The Board will establish performance objectives for the Executive Director for 2021.



ITEM #D1

Topic: Public Comment

Discussion: Comments from the public will be received by the Board.



ITEM #D2

| Торіс: | Executive Director's report |
|--------------------|---|
| | a. Associations' newsletters NCPERS Monitor (December 2020) NCPERS Monitor (January 2021) b. Open Records c. Operational Response to COVID-19 d. Peer Compensation Review Status |
| Discussion: | The Executive Director will brief the Board regarding the above information. |

THE NCPERS

The Latest in Legislative News

December 2020

In This Issue

2 Early 2021 Retirement Agenda



At the end of October, House Ways and Means Committee Chairman Richard Neal (D-MA) and Ranking Member Kevin Brady (R-TX) introduced H.R. 8696, the Securing a Strong Retirement Act.

3 Executive Directors Corner



In 2020 hindsight, it wasn't the year any of us expected. But we started 2020 strong, and we're ending it the same way.

4 Around the Regions



This month, we will highlight Pennsylvania, Illinois, Oklahoma and Colorado.

Biden Administration Seen Likely to Shift Policy Toward China Trade and Investment



ealing with Covid-19, a battered economy, and a deeply divided electorate would be a tough challenge for any President-elect. When Joe Biden takes office on January 20, he will also have the unenviable task of navigating a severely strained economic and political relationship with the world's second-largest economy, China.

Trade and economic relations with China matter to the pension community because of China's sheer heft and growth as an exporter and as a capital markets player. China's decades-long evolution to a high-tech, consumer driven economy has big ramifications for the global economy.

"There will continue to be tension between the U.S. and China — even with a new administration taking the reins — and national security considerations as well as accounting standards will remain important," Christian McCormick, a director and senior ESG strategist with Allianz Global Investors in Denver, recently told *Pensions & Investments.* "Every single discussion we have with institutional investors, the topic of investing in China comes up."

CONTINUED ON PAGE 6

NATIONAL CONFERENCE ON PUBLIC EMPLOYEE RETIREMENT SYSTEMS

Early 2021 Retirement Agenda

By Tony Roda



t the end of October, House Ways and Means Committee Chairman Richard Neal (D-MA) and Ranking Member Kevin Brady (R-TX) introduced H.R. 8696, the Securing a Strong Retirement Act. The measure builds on the Setting Every Community Up for Retirement Enhancement (SECURE) Act, which was signed into law in December 2019.

The key sections of H.R. 8696 that would affect governmental defined benefit (DB) or defined contribution (DC) retirement plans or are closely related to public plans and workers are as follows.

- Section 104 allow 403(b) plans to use collective investment trusts (CITs);
- Section 105 increase age trigger for Required Minimum Distributions (RMDs) to 75 for years 2021 and later; the age trigger was increased from 70 ½ to 72 in the SECURE Act;
- Section 108 increase catch-up contribution limit to \$10k for those over age 60 participating in employer-sponsored plans;
- Section 109 allow unrelated public education employers to participate in multiple employer 403(b) plans;
- Section 116 allow non-profit volunteer firefighters and EMS who work indirectly for the government through a public safety agency to join state and local governmental pension plans;
- Section 307 exclude individuals with smaller retirement accounts (all DC plans aggregate \$100k or less) from RMD rules;

- Section 309 allow 457(b) plan participants more flexibility in changing their contribution rates, i.e., repeal first-day-ofthe-month rule;
- Section 312 –include private sector firefighters in the exclusion from the early withdrawal penalty; currently only available for public sector first responders; and
- Section 313 exclude disability payments to first responders from income.

In the Senate, S. 1431, the Retirement Security and Savings Act, has been introduced by Senators Rob Portman (R-OH) and Ben Cardin (D-MD) – two lawmakers who have collaborated on retirement legislation throughout their careers in Congress. S. 1431 also would raise the age trigger for RMDs to 75 but not until 2029 and would allow 403(b) plans to use CITs.

It is likely that these two leading pieces of legislation will be considered in their respective chambers sometime next year. Then, they would have to be reconciled through negotiations. But, before any of this can unfold, the policy priorities of President-Elect Joe Biden have to be considered.

During his campaign, President-Elect Biden released a proposal aimed at equalizing the tax value of retirement savings across income levels. He described this as an effort to level the playing field for saving through traditional retirement accounts between high- and low-income workers.

NCPERS **Executive Directors Corner**

'It Was the Best of Times, It Was the Worst of Times'



n 2020 hindsight, it wasn't the year any of us expected. But we started 2020 strong, and we're ending it the same way. In fact, Charles Dickens' words from "A Tale of Two Cities"—"It was the best of times, it was the worst of times"-have rarely felt so relevant.

NCPERS members and the entire public pension community had to make big adjustments, like everyone else we know, to the ravages of Covid-19. The pandemic had sweeping and unprecedented effects on the way we live and the way we work.

together in person in 2020! For three days, as temperatures held safely above the freezing mark, members convened in the nation's capital for a total immersion in policy issues. Then they put what they had gleaned into action, taking their stories to Capitol Hill and federal agencies. Engagement by individuals is the cornerstone of NCPERS' advocacy efforts, and such strong involvement by members contributes to our effectiveness.

By March, of course, it was clear that in-person conferences would be going on hiatus for the foreseeable future. We did what we had

to do: We found a way to operate in a brand new reality.

Yet we found our strengths. As a community, public servants have frequently been on the front lines, battling the pandemic. Firefighters, EMS workers, teachers, police, and public health professionals have all powered through under trying circumstances. There are heroes all around us, and we're proud to know so many of them.

In 2020 hindsight, it wasn't the year any of us expected. But we started 2020 strong, and we're ending it the same way.

Members told us loud and clear that our programs had to keep going, because the public pension community does not stint on education. Covid or no Covid, pension systems were still dealing with their everyday realities:

We here at NCPERS have adjusted, too, never veering from our mission of providing advocacy, research and education.

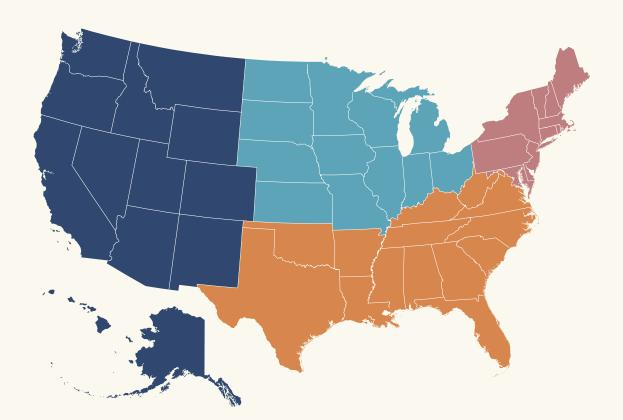
No one would have guessed in January that our Legislative Conference and Policy Day would be the last time we all came

People enter the workforce, earn benefits, and retire. We had to keep calm and carry on with our normal responsibilities to millions of current and retired workers.

So we adjusted. Conferences went virtual, starting with the very popular Public Pension Funding Forum. So did our NCPERS

NCPERS Around the Regions

This month, we will highlight Pennsylvania, Illinois, Oklahoma and Colorado.



EAST: Pennsylvania

Governor Tom Wolf has signed into law two pieces of legislation that impose new requirements on state pension plans.

On October 29, the Democratic governor signed into law House Bill 1961, which requires the State Employees' Retirement System (SERS) to issue an annual report on

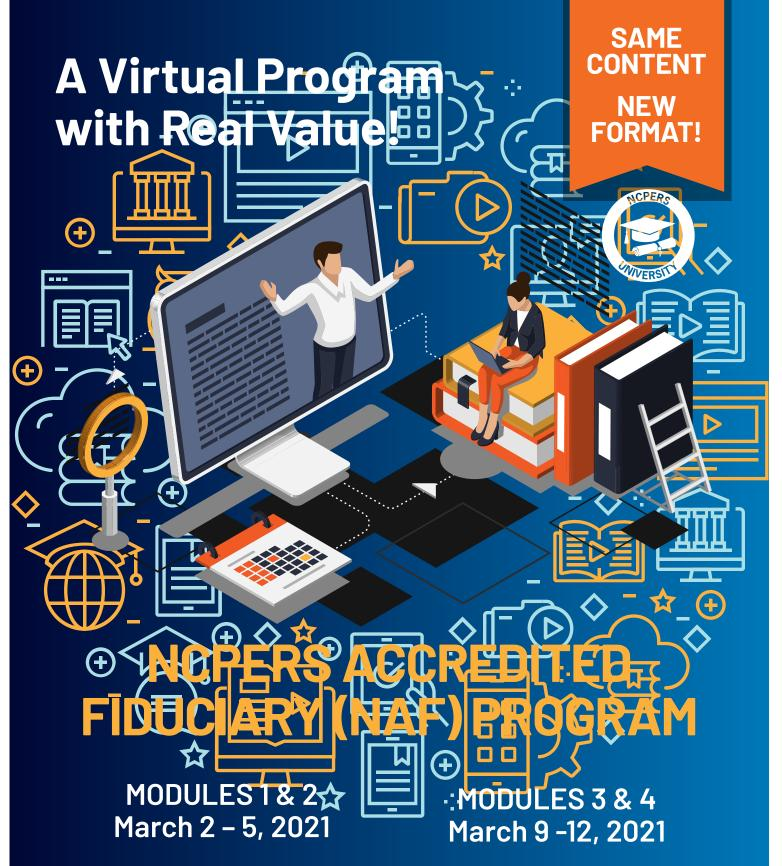
investment performance covering the period July 1 to June 30. The Public School Employees' Retirement System (PSERS) already prepares investment performance data on this basis.

And on November 25, Wolf signed HB 1962, which requires SERS and PSERS to perform an annual stress test and submit results to the Governor, General Assembly and the Independent Fiscal Office.

The purpose of HB 1961 is to simplify comparisons between the investment performance of the two statewide pension systems, and between these programs and other retirement systems nationwide. This would be beneficial to the pension plan members and beneficiaries, the public at large, and lawmakers, said Rep. Lou Schmitt, a Republican, who introduce the measure.

"The General Assembly took great strides to improve the state's two retirement systems while keeping promises made to retirees and existing employees," Schmitt said. "My bill builds upon that by ensuring investments are achieving the best returns possible."

Rep. Dawn Keefer, a Republican, introduced HB 1962, which requires the two pension systems to conduct an annual stress test that encompasses a scenario analysis, a simulation analysis and a sensitivity analysis, and report the results.



REGISTRATION OPEN

Visit www.NCPERS.org or call 202-601-2445 for more information

BIDEN ADMINISTRATION CONTINUED FROM PAGE 1

Some of the tough choices that President-elect Biden faces include whether to maintain tariffs on about \$360 billion worth of Chinese imports and whether to keep in place President Trump's just-issued executive order barring investments in Chinese firms with military ties. As of Jan. 1, 2021, individuals and companies are banned from owning direct shares or funds holding shares in 31 Chinese companies that the U.S. government has identified as security risks.

There are expectations that the punitive, confrontational tactics favored by the Trump Administration will give way to a more calibrated approach. The Biden Administration's stance is likely to be what Myron Brilliant, executive vice president of the U.S. Chamber of Commerce, called "a significant departure in tone, style and process" in a recent interview with *The New York Times*.

A comprehensive plan has yet to emerge, but elements of it have surfaced over time. The Biden Administration approach seems likely to include increasing investment in American workers to compete with China, maintaining leverage over China, and keeping a sharp focus on human rights violations, while seeking to retool rather than break trade relations between the world's largest economies. Meanwhile, investors are closely watching accounting rules expected to be proposed next month by the Securities and Exchange Commission. The rules would impact American depository receipts, which are negotiable certificates issued by U.S. banks that represent shares in a foreign stock traded on a U.S. exchange. Some 156 Chinese companies with a combined market capitalization of \$1.2 trillion are listed on the Nasdaq, New York Stock Exchange and NYSE American, *Pensions & Investments* noted.

If the proposed rules are adopted, Chinese companies on the exchanges would be subject to the U.S. Public Company Accounting Oversight Board's audit standards. China is the only one of 50 foreign jurisdictions that taps U.S. markets but will not permit PCOAB reviews. Refusal to follow the expected SEC rules could be punished with delisting.

"A prohibition on U.S. listing of non-U.S. companies that do not have PCAOB-inspected audits is long overdue," Brandon Rees, Washington-based deputy director of investments for the AFL-CIO, including its \$716 million retirement plan, told *Pensions & Investments*.

EARLY 2021 RETIREMENT AGENDA CONTINUED FROM PAGE 2

Roth plans, in which contributions are made with post-tax dollars but are tax-free at distribution, would not be affected. It is unclear at this point whether Biden's proposal is intended to impact traditional DC savings plans at the state and local level, such as 457(b), 403(b), 401(a), and grandfathered 401(k) plans. Legislative language on Biden's proposal is not available.

As described in campaign materials and in the media, Biden's plan would eliminate the current tax deferrals and deductions for contributions to DC retirement saving accounts, such as 401(k) plans, IRAs, and other types of DC plans. Instead, he proposes that everyone would receive a 26 percent refundable federal tax credit. A refundable tax credit is provided to a taxpayer regardless of whether it is more than the amount the taxpayer owes. The tax credit would be deposited directly into the taxpayer's retirement account.

Congressional news and data site Roll Call provided the following example of how retirement savings would be equalized: A single filer in the top 37 percent tax bracket earning \$600,000 currently gets a tax deduction of \$370 for each \$1,000 she contributes to a 401(k) plan, compared with a single filer earning \$60,000 in the 22 percent tax bracket, who only gets a \$220 tax deduction for every \$1,000 contributed. With a flat tax credit of 26 percent and using the same facts as above, both individuals would get a \$260 tax credit for their \$1,000 contribution. Biden's proposal will have detractors. For instance, Howard Gleckman, senior fellow at the Urban-Brookings Tax Policy Center, said it's unlikely that a Republican-controlled Senate will approve of Biden's plan as is. But it wouldn't be hard to imagine a compromise combining Biden's tax credit approach with some version of two retirement savings bills that already have broad support in Congress – The Securing a Strong Retirement Act of 2020, the so-called "Secure Act 2.0," and the Retirement Security and Savings Act. Some combination is natural, he says, since all the ideas have the same goal: to increase retirement savings for workers.

NCPERS will keep you apprised of any relevant developments as they occur. \blacklozenge

Tony Roda is a partner at the Washington, D.C. law and lobbying firm <u>Williams & Jensen</u>, where he specializes in federal legislative and regulatory issues affecting state and local governmental pension plans. He represents NCPERS and statewide, county, and municipal pension plans in California, Colorado, Georgia, Kentucky, Ohio, Tennessee, and Texas. He has an undergraduate degree in government and politics from the University of Maryland, J.D. from Catholic University of America, and LL.M (tax law) from Georgetown University.

EXECUTIVE DIRECTORS CORNER CONTINUED FROM PAGE 3

Accredited Fiduciary Program, ensuring that professionals who had committed to this challenging program, which culminates in an examination that can yield a well-earned credential, would not have their education disrupted.

And we got creative on a truly ambitious scale. We designed our new <u>Financial</u>, <u>Actuarial</u>, <u>Legislative and Legal Conference</u>, or FALL for short, to pull together all the threads of major issues facing public pensions. We are now primed to deliver this multi-track, fast-paced program to a large virtual audience in February. Unfortunately, the initial September launch date had to be scuttled when our production partner fell short. We are determined to do it right, and we will be back stronger than ever with a new partner who can deliver on our vision.

We also ramped up our webinars. The <u>NCPERS Center for Online</u> <u>Learning</u> had already been a vibrant destination for public pension officials and trustees for some time—but with the pandemic, it became an even more important way to deliver continuing education. We increased our cadence to two webinars a week whenever possible, ensuring that public fund employees and trustees could keep sharpening their skills.

All the along the way, we remained dedicated to research that digs below the surface and tells the real story of public pensions. Our massive annual <u>Public Employee Retirement Systems Study</u> came out in January, as usual, providing valuable benchmarks and an interactive dashboard. January also featured our deep dive in how tax loopholes could be addressed to improve state and local revenues. In May, we published a biennial update of our "Unintended <u>Consequences</u>" study, which highlighted how state and local government pension benefits pour money back into communities, and examined the implications of undermining pensions. In June, we expanded our research series with "In Tranquility or Turmoil, <u>Public Pensions Keep Calm and Carry On</u>." In this aggregate analysis for the United States as a whole, we examined whether public pensions have been sustainable over the last decade and a half—and how to move forward, particularly in the aftermath of the pandemic. September brought yet another vital and original research report, which outlined, as its title promised, "<u>Ten Ways to Close Public Pension Funding Gaps</u>."

And throughout the pandemic, we highlighted the efforts of our members to deal with career disruptions, serve their members seamlessly, and stand up for public pensions during a time of unprecedented stress. If you haven't checked out the <u>NCPERS</u> blog, I hope you will do so!

It's safe to say that we are all hoping for a calmer, easier 2021. But 2020 taught us a great deal. Public pension systems demonstrated that they could change on a dime, shift to remote work, rethink many assumptions, and continue meeting the needs of millions of members nationwide. Here at NCPERS, we received proof positive that our members are dauntless in the face of challenges, and are as committed to advocacy, education and research in a crisis as they were before it.

Here's to better times ahead in 2021.



NCPERS Around the Regions

AROUND THE REGIONS CONTINUED FROM PAGE 4

"At the end of the day, the money in these retirement funds are that of the taxpayers, and policymakers must do all they can to protect it," Keefer said. **Her comments overlooked the fact that workers themselves contribute to the pension funds.**

MIDWEST: Illinois

The council of the town of Normal on November 16 voted for a \$13.1 million tax levy to help fund a variety of areas, including police and fire pensions and the Illinois Municipal Retirement Fund, the public library, and operations and debt service. The levy is subject to approval at a public hearing on December 7 and would keep the property tax rate flat at about 1.5%.

Normal City Manager Pam Reece told WGLT.org, a local National Public Radio station, that about \$1 million would be shifted from the operations fund to police and fire pension obligations. The additional funds were needed because Normal began phasing in information on life expectancy of participants, and new rules that the pensions be 90% funded by 2040.

"We're making a stronger commitment to fund our pensions. And then we're forcing ourselves to look at additional cuts to meet the operational challenges," council member Karyn Smith said, according to the WGLT news report.

Council member Scott Preston said the decision shows the town's commitment to police officers and firefighters while keeping the town portion of a homeowner's property tax bill flat, the news report added.

SOUTH: Oklahoma

NCPERS Executive Director and Counsel Hank Kim on October 28 provided a high-level perspective on pension cost-of-living adjustments (COLAs) in testimony to an Oklahoma State Legislature committee.

Testifying before the Committee on Banking, Financial Services and Pensions, Kim described the parameters states and localities use to grant COLAs. He was invited to testify as Oklahoma considers whether to change its current approach to COLAs. In July, Oklahoma enacted legislation that granted the first COLA to retired state workers in 12 years. The increase was 2% of the monthly pension amount for workers who have been retired at least two years, and 4% for those who have been retired at least five years.

Oklahoma currently takes an ad-hoc approach to COLAs, Kim noted, as opposed to relying on an automatic trigger mechanism. This puts Oklahoma in a minority: according to NCPERS data, 29% of public pension plans offered ad hoc COLAs, meaning specific action had to be taken by a plan sponsor or legislature to agree on or authorize a COLA. More than half of plans, or 54%, had some form of an automatic COLA.

In his <u>testimony</u>, Kim explained to lawmakers that there are numerous approaches to calculating COLAs. For instance, the decision to award a COLA can depend on other factors being met, such as the pension fund attaining a certain funding level. COLAs can also be performance based, may have delayed-onset or minimum age requirements, and may be awarded on a limited benefit basis, covering only a portion of a retiree's annual benefit rather than the full amount.

"Answering this question is an important step toward equity for Oklahoma's hard-working public servants," Kim said. "The matter deserves careful and prompt consideration so that this state's retired workers don't have to go another 12 years before an adjustment to their pension pay is made."

NCPERS Around the Regions

AROUND THE REGIONS CONTINUED FROM PAGE 8

WEST: Colorado



Governor Jared Polis unveiled his budget proposal for the 2021-22 fiscal year and included \$225 million in funding for state pension plans that the state legislature suspended in 2020.

The governor's budget reopens discussion with the legislature, which would ultimately have to create and pass a budget, about the importance of the annual pension payment, known as the direct distribution. The legislature had decided the one-year suspension of the direct distribution was necessary because of budget shortfalls that were exacerbated by the Covid-19 pandemic.

Colorado enacted the direct distribution arrangement in 2018 as part of a reform bill aimed at attaining a 100% funded ratio for the Public Employee Retirement Association (PERA) within 30 years. Every dollar of the \$225 million direct distribution goes toward the PERA's unfunded liability. By statute, the direct distribution was to be made annually until any unfunded liability was covered.

While the Democratic governor's proposal puts a stake in the ground, it will take several months for the budget process to play out. The Joint Budget Committee of the state legislature typically releases its budget proposal in the early spring. Colorado's 2021-22 fiscal year begins on July 1, 2021.



2021 01 14 Board Meeting - REGULAR AGENDA 2021 01 14



Calendar of Events 2021

February

NCPERS FALL Conference February 2 -3, 2021 Virtual

March

NCPERS Accredited Fiduciary Program (NAF): Modules 1&2 March 2 - 5, 2021 Virtual

NCPERS Accredited Fiduciary Program (NAF): Modules 3&4

March 9 -12, 2021 Virtual

2020-2021 Officers

Daniel Fortuna President

Kathy Harrell First Vice President

Dale Chase Second Vice President Carol Stukes-Baylor Secretary

Will Pryor Treasurer

Mel Aaronson Immediate Past President

Executive Board Members

State Employees Classification Stacy Birdwell John Neal

County Employees Classification *Teresa Valenzuela*

Local Employees Classification Sherry Mose Thomas Ross Ralph Sicuro

Police Classification Kenneth Hauser James Sklenar **Fire Classification** Dan Givens Emmit Kane James Lemonda

Educational Classification David Kazansky Richard Ingram

Protective Classification Peter Carozza, Jr. Ronald Saathoff

Canadian Classification *Frank Ramagnano*



The Voice for Public Pensions

The Monitor is published by the National Conference on Public Employee Retirement Systems. Website: <u>www.NCPERS.org</u> • E-mail: <u>legislative@NCPERS.org</u>

THE NCPERS

The Latest in Legislative News

In This Issue

2 End-of-Year Flourish



In its final days the 116th Congress approved additional financial relief to struggling individuals, businesses, first responders, and health care providers dealing with the Covid-19 pandemic, and finalized funding for federal agencies and programs through the end of fiscal year 2021.

3 Executive Directors Corner



A cornerstone of the membership proposition at NCPERS is our commitment to keeping you informed about the most pressing issues confronting public pensions.

4 Around the Regions



This month, we will highlight Connecticut, Illinois, Kentucky and New Mexico.

NIRS Study Delves Into Pension Funding Strategies as States Work to Keep Funds Flowing

he Covid-19 pandemic has raised concerns that public pension shortfalls may develop or increase as state and local governments cope with unusual economic instability. A new report from the National Institute on Retirement Security examines strategies that 13 jurisdictions have explored to keep funds flowing to their public pensions.

The NIRS report, <u>Beyond the ARC: In-</u> novative Funding Strategies from the <u>Public Sector</u>, highlights case studies from California, Colorado, Indiana, Kentucky, Louisiana, Maine, Montana, New York, North Carolina, Oklahoma, Oregon, Pennsylvania and West Virginia. While investment markets and public pension funds have generally been



January 2021

resilient amid the Covid-19 fallout, the debate over funding levels could be renewed, the report said. The case studies should serve as a tool for policy markets and stakeholders as they search for strategies to address funding challenges, NIRS said.

The plans highlighted in the report use a variety of funding strategies. They include separate funding strategies for existing liabilities and on-going plan costs; employer side accounts; pension obligation bonds; withdrawal liabilities; and dedicated revenue streams from sources like sports betting.

NIRS Executive Director Dan Doonan said pension systems could face a push by cash-strapped state and local governments to reduce their annual required contribution (ARC) to plans. Less funding could be particularly problematic for the handful of funds that were already inadequately funded because of past funding missteps, Doonan said.

For example, the report looked at efforts in four states—California, New York, Oregon and Pennsylvania—to give local employers greater control over state-run plans through the use

CONTINUED ON PAGE 6

NATIONAL CONFERENCE ON PUBLIC EMPLOYEE RETIREMENT SYSTEMS

End-of-Year Flourish

By Tony Roda



n its final days the 116th Congress approved additional financial relief to struggling individuals, businesses, first responders, and health care providers dealing with the Covid-19 pandemic, and finalized funding for federal agencies and programs through the end of fiscal year 2021.

One major item that will be left undone and will await action by the 117th Congress and the Biden Administration is additional federal assistance to state and local governments. Republicans in Congress have tied this further aid to simultaneous enactment of a liability shield for employers against returning workers who might contract Covid-19. In January following the inauguration of President-Elect Joe Biden we will see whether the new political dynamic in Washington will yield results on these two fronts.

Recent drafts as well as earlier versions of legislation to provide a new round of federal assistance to states and localities included language prohibiting the funds from being used by the state or local governments for their pension systems. Specifically, the recent draft in the bipartisan proposal floated this month provided two separate restrictions.

The first is similar to language we have seen throughout 2020. It is straightforward and says that no federal funds provided in the Act may be deposited into any state or local government pension fund. The second restriction, however, takes a step further. It would create a general condition to receiving funds under the Act, saying that a state or unit of local government shall not make a change to its pension program that would result in total pension obligation payments in state fiscal years 2021 or 2022 exceeding total pension obligation payments for state fiscal year 2019, with some exceptions, including one for COLAs already provided for in the state or local law.

To condition receipt of this federal assistance to not making any changes to a state of local pension plan is certainly a new and unwelcome intrusion by Congress into the affairs of state and local government. While this would be a temporary and emergency funding stream and restriction, the precedent of making receipt of such aid conditioned on not making changes to a pension plan should, in my view, be resisted. It is analogous to saying that states and localities that take this federal aid should be barred from increasing spending on income support programs, infrastructure, or the enforcement of some law that Congress finds objectionable.

In addition, basic and important terms in this new restriction are not defined, such as "change" and "total pension obligation payments." Would only a change to a state statute rise to the level of a "change" under the proposed new federal law? What about changes to actuarial assumptions that should automatically be made under existing law. Some of those changes may increase the employer contribution to a pension plan, thereby increasing

NCPERS Executive Directors Corner

As Covid-19 Alters How We Communicate, NCPERS Adapts and Responds





cornerstone of the membership proposition at NCPERS is our commitment to keeping you informed about the most pressing issues confronting public pensions. Members are familiar with our core offerings: <u>News clips</u> go out every week. <u>Washington Update</u>, published as often as weekly, provides expert analysis from our <u>law & lobbying firm</u>, Williams & Jensen. Our flagship monthly newsletter, <u>The Monitor</u>, delivers timely news and analysis on legislative and regulatory issues. And

<u>PERSist</u>, our quarterly educational journal, delivers perspectives from NCPERS service members.

This established rhythm was just right until Covid-19 came along and upended everyone's expectations. The pandemic has disrupted so much of daily life, including school, work, travel, and the social, cultural and sporting activities that bind us together in This established rhythm was just right until Covid-19 came along and upended everyone's expectations. The pandemic has disrupted so much of daily life, including school, work, travel, and the social, cultural and sporting activities that bind us together in our communities.

inadequate substitute for the intimacy of in-person engagement. Nonverbal cues—the gestures, expressions and eye contact that make up a huge part of communication—can get lost behind our screens and our face masks.

Challenges notwithstanding, communication is more urgent than ever. Throughout 2020, we at NCPERS dramatically increased our member outreach via more channels than ever. We've ramped up

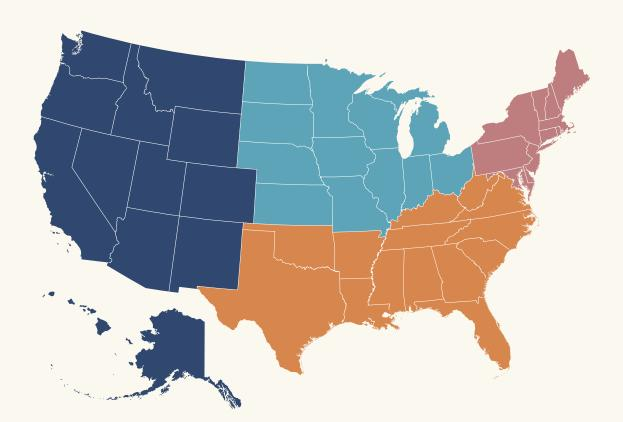
> different channels for a simpler reason: Members have preferences, and they differ widely. Some like Twitter, some like Facebook; some avoid social media like the plague. Some will read email blasts; others will read text messages on their phone or go online to check out blog posts. Many if not most will attend webinars, but whether they participate or not is another question.

our communities. It's pushed us deeper and deeper into an online existence, and it's radically changed the way we communicate.

Distance has made effective communication more important than ever as we all adapt to interacting remotely. Video interactions via Zoom and other remote meeting platforms are a necessary but Our communications philosophy is simple: Keep NCPERS members informed and engaged via whatever channels work best for them. Can't attend meetings? We've filled in that gap with 31 <u>webinars</u> and webcasts during 2020, as well as 14 <u>video blogs</u> between August and December.

NCPERS Around the Regions

This month, we will highlight Connecticut, Illinois, Kentucky and New Mexico.



EAST: Connecticut

Private-sector workers in Connecticut could have access to a state-sponsored retirement savings program by the middle of 2021, culminating nearly four years of planning that was punctuated by several setbacks.

The Connecticut Retirement Security Authority (CRSA) board is preparing to launch a Secure Choice-inspired program that would collect a 3 percent payroll deduction from workers whose employers do not offer retirement benefits. The board in April chose Sumday, a subsidiary of BNY Mellon, to serve as the program's administrator. In recent months, it has been working on its operating budget and firming up program governance, among other tasks.

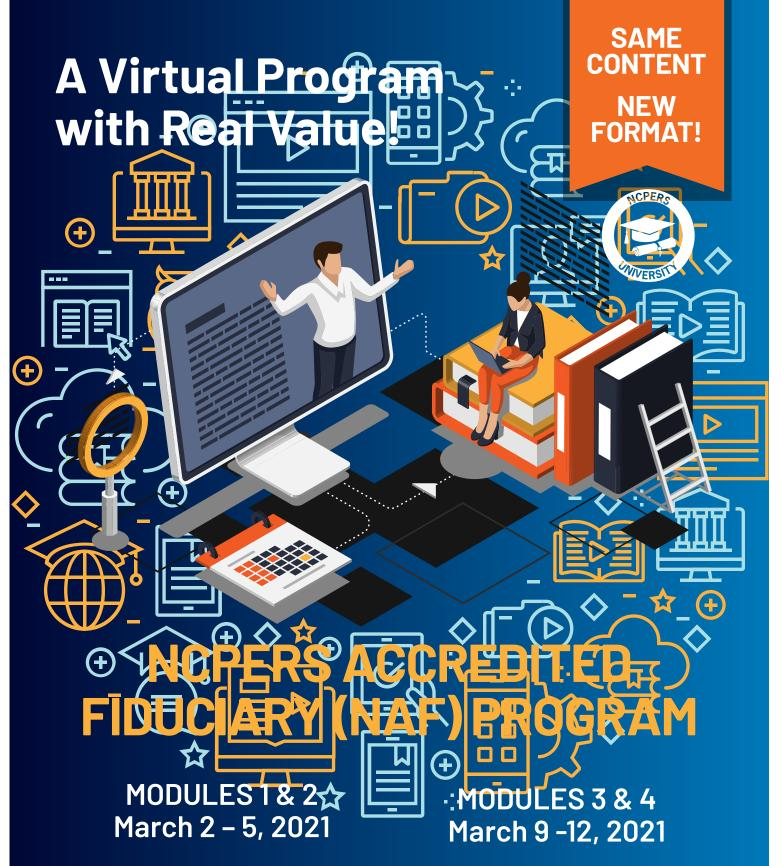
The CRSA is charged with developing retirement savings options for the nearly 600,000 Connecticut workers who are not offered

a plan through their employer. State Comptroller Kevin Lembo serves as chair of the 15-member board.

According to news reports, the CRSA is currently in negotiations with an account manager, which it expects to complete early in 2021. A pilot program will begin with a small group of eligible employees to test the program before it is fully launched.

The legislation authorizing the program narrowly passed in 2016. Supporters include former Governor Dannel Malloy, Lembo and labor unions; opposition came from Connecticut Business and Industry Association, which saw it as an attempt by the state to undercut the financial and investment services industry.

The program fell behind initial plans to launch in 2018 and experienced other setbacks, including funding shortfalls, the dismissal of its first executive director, and the ripple effects of the closely watched legal battle over a pioneering program in California, known as CalSavers.



REGISTRATION OPEN

Visit www.NCPERS.org or call 202-601-2445 for more information

NIRS STUDY CONTINUED FROM PAGE 1

of side accounts. These efforts generally allow employers to prepay pension contributions into side accounts to reduce their future costs. Those contributions are then managed for the employer, and various methods are used to determine how future costs will be reduced by these credits.

One section of the report examines how plan sponsors can maintain a disciplined funding policy by dedicating a specific source of revenues to pension funds. For example, it describes how casinos and lotteries are being used to keep pension funds at a healthy level in Illinois, including the city of Chicago, Kansas, Oklahoma, Oregon, and New Jersey. It also provides case studies on how Montana uses revenue from its coal severance tax to pay down the state's unfunded pension liabilities, and how West Virginia used its tobacco settlement money

to make a large lump sum payment to jumpstart pension funding.

Other sections of the report include how to implement a withdrawal liability to protect the sustainability of plans; review the potential benefits of pension obligation bonds; and explore separate funding strategies for legacy costs and ongoing plans.

"Given the potential for renewed funding debates, these case studies can serve as a tool for policymakers and stakeholders interested in exploring funding strategies that have been utilized to address funding challenges," NIRI said. "These case studies illustrate how different goals were achieved and can help frame funding policy discussions. And, these funding strategies could serve as a model to craft customized funding goals and strategies for pension plans facing similar obstacles."

END-OF-YEAR FLOURISH CONTINUED FROM PAGE 2

the total pension obligation payment, but we don't know if that would trigger the prohibition because neither term is defined. How about litigation that results in the rollback of a new pension law and, thereby, triggers an increase in the employer contribution? Is that a change under the proposed new federal law? The lack of clarity is a concern.

Be assured that NCPERS will keep you apprised as relevant and significant events unfold in 2021. This restrictive language on public pensions will certainly be discussed as new legislation is debated by the 117th Congress and the incoming Biden Administration.

Tony Roda is a partner at the Washington, D.C. law and lobbying firm <u>Williams & Jensen</u>, where he specializes in federal legislative and regulatory issues affecting state and local governmental pension plans. He represents NCPERS and statewide, county, and municipal pension plans in California, Colorado, Georgia, Kentucky, Ohio, Tennessee, and Texas. He has an undergraduate degree in government and politics from the University of Maryland, J.D. from Catholic University of America, and LL.M (tax law) from Georgetown University.



FINANCIAL

ACTUARIAL

LEGISLATIVE

LEGAL

EXECUTIVE DIRECTORS CORNER CONTINUED FROM PAGE 3

We reactivated the <u>NCPERS blog</u>—which can be accessed via a link in the upper right corner of our website—with 46 posts in 2020. Until this year, the blog had been mostly used to complement conference coverage, but this year it proved to be an indispensable tool for telling the public pension story to members and other stakeholders.

Do you spend time on Facebook? Then please be sure to "like" the <u>NCPERS page</u>, which already has over 2,000 subscribers. Do you live and breathe Twitter? Then it's time to follow <u>@NCPERS</u> for steady, timely updates. Subscribe to our <u>YouTube</u> channel and you'll discover more than 200 videos, a quarter of which have been added in the past 12 months. And watch your in-box for our email blasts, the most immediate way we communicate with members.

One of the most important communications developments is on its way in 2021: The NCPERS website will be overhauled and streamlined to improve navigation and design in response to member needs.

Nobody needs to be part of every platform, of course. But NCPERS members should know that whatever channel they prefer, they can receive timely communications from us via it. All communication is about supporting our collective strength, which fuels the ability of NCPERS to have a national impact on public pension policy. Member engagement is the source of that collective strength, and engagement begins with robust communications. Be part of the story by subscribing to the NCPERS communications that most effectively meet your needs. If questions or comments, we're all ears! \diamond



NCPERS Around the Regions

AROUND THE REGIONS CONTINUED FROM PAGE 4

At a briefing to the board in October, Andrea Feirstein of AKF Consulting Group reported that most plans emphasize asset accumulation, but there has been increased interest in lifetime income funds. She also said there may be opportunities to collaborate with smaller states and create coalitions to expand these programs.

"At the end of the day, the money in these retirement funds are that of the taxpayers, and policymakers must do all they can to protect it," Keefer said. **Her comments overlooked the fact that workers themselves contribute to the pension funds.**

MIDWEST: Illinois

The Illinois Secure Choice program is off and running with more than 75,000 participants as of November 2020 who have saved more than \$40 million for retirement, according to State Treasurer Michael W. Frerichs.

More than 6,000 employers are registered for the program, and about 40 percent of them

(2,579 employers) have begun remitting contributions for their workers. The rest are completing the enrollment process and are expect to begin remitting contributions in coming months.

The Secure Choice program provides a Roth IRA to employees who do not have access to a retirement savings plan through their employers.

The program covers all employers who don't offer retirement plans, unless they have fewer than 25 employees or have been in business for less than two years. A total of 11,002 employers were exempted as of November 2020.

Enrollment has been phased in, starting with a pilot in May 2018. Employers with more than 500 employers were required to sign up by November 2018. Those with 100-499 workers had to enroll by July 2019. And those with 25-99 employees had a November 2019 enrollment deadline. The average monthly contribution was \$90.27 in November, and the average opt-out rate was 36.38 percent, according to the Secure Choice monthly dashboard on the Illinois Treasurer's website.

The American Society of Pension Professionals and Actuaries said that Courtney Eccles, director of Secure Choice, had made clear that enforcement of program mandates will intensify in late 2021. In an email, she told ASPPA that "We are planning to begin enforcement next year for our employers who had deadlines in 2018 and 2019." Employers that do not sponsor a company-sponsored retirement plan and have failed to enroll in Secure Choice could face a penalty of \$250 per employee for the first year and \$500 per employee for each subsequent year.

"However, we are doing everything we can to remind employers that they missed their deadlines months—if not over a year—ago and that our goal is to work with them to ensure they are up and running with the program as soon as possible," Eccles explained.

SOUTH: Kentucky

Kentucky lawmakers are planning to take another run at diluting public pensions this time, by shifting newly hired teachers into a hybrid retirement benefits plan starting in 2022.

The draft legislation, positioned as an effort to alleviate financial pressures on the Kentucky Teachers' Retirement System (KTRS),

is the brainchild of Republican Rep. Ed Massey. It would shift more responsibility onto the shoulders of educators by putting new hires into a water-down retirement benefit that combines adds a "foundational" defined benefit plan with a "supplemental" defined contribution plan.

The bill would apply to new members of KTRS, both university and non-university, hired on or after January 1, 2022. It would also establish a stabilization reserve account that would be tapped if the new plan falls below 90 percent funded.

Massey said at a December 14 hearing of the Public Pension Oversight Board in Frankfort that he intends to pre-file a bill for the 2021 legislative session.

NCPERS Around the Regions

AROUND THE REGIONS CONTINUED FROM PAGE 8

Massey said he and a working group have worked behind the scenes for months on the legislation with representatives from teachers union groups like the Kentucky Education Association and Jefferson County Teachers Association. JCTA represents teachers in the state's most populous county, which encompasses Louisville.

The *Louisville Courier-Journal* reported that the Brent McKim, president of JCTA, said Massey approached them in good faith and listened to the group's concerns. He specific noted that Massey's draft legislation includes a defined benefit pension for the new tier of teacher hires.

However, the *Courier-Journal* added, "other teachers remain highly skeptical, showing the scars of fierce battles in recent sessions over other plans to change teacher pensions." Jeni Bolander — a special education teacher at Henry Clay High School in Lexington and a Central Kentucky leader of KY 120 United — said the bill reminded her of a controversial proposal previously championed by former Gov. Matt Bevin, who constantly sparred with teacher groups.

"It just makes me sad and a little sick to my stomach that these people claim to be pro public education, yet they keep slapping us in the face with this stuff," Bolander said.

WEST: New Mexico



A legislative committee on December 10 endorsed a proposal to increase the employer contribution rate to the New Mexico Educational Retirement Board by 1 percent a year for the next four years, the *Santa Fe New Mexican* reported.

The employer contribution to the Educational Retirement Board's pension system is currently 14.15 percent, lower than the 19.24 percent level that the Public Employees Retirement Association of New Mexico will reach by July 2023 under Senate Bill 72.

The proposal by Sen. Mimi Stewart, a Democrat from Albuquerque, would raise the employer rate to 18.15 percent in the fourth year. The ERB plan covers all employees in K-12 schools, public colleges and universities.

Stewart, a retired educator, told the *Santa Fe New Mexican* that her proposal is designed to "at least try to bring some parity between the two systems," as well as "long-term stability to the ERB pension fund."


Jan Goodwin, executive director of the ERB, applauded the proposal as "an important step to take to improve ERB's sustainability."

Legislators, however, voiced concerns about costs. The bill, plus bonding, would cost an additional \$150 million a year once the 4 percent cost increase was fully implemented.

"We're creating pension plans that are way better than what the private sector even offers," said Sen. John Sapien, a Democrat from Albuquerque. He argued that increasing employer contribution rates would create "the haves and the have-nots."

DON'T DELAY! Renew Your

Membership Online Today!



Renew Your Membership at http://ncpers.org/Members/



Calendar of Events 2021

January 2021 State & Federal Legislation Webcast January 12, 2021

February

NCPERS FALL Conference February 2 -3, 2021 Virtual

March

NCPERS Accredited Fiduciary Program (NAF): Modules 1&2 March 2 – 5, 2021 Virtual

NCPERS Accredited Fiduciary Program (NAF): Modules 3&4 March 9 -12, 2021 Virtual

April

2021 Legislative Conference Webcast April 20, 2021

2020-2021 Officers

Daniel Fortuna President

Kathy Harrell First Vice President

Dale Chase Second Vice President Carol Stukes-Baylor Secretary

Will Pryor Treasurer

Mel Aaronson Immediate Past President

Executive Board Members

State Employees Classification *Stacy Birdwell John Neal*

County Employees Classification Teresa Valenzuela

Local Employees Classification Sherry Mose Thomas Ross Ralph Sicuro

Police Classification Kenneth Hauser James Sklenar **Fire Classification** Dan Givens Emmit Kane James Lemonda

Educational Classification David Kazansky Richard Ingram

Protective Classification Peter Carozza, Jr. Ronald Saathoff

Canadian Classification *Frank Ramagnano*



The Voice for Public Pensions

The Monitor is published by the National Conference on Public Employee Retirement Systems. Website: <u>www.NCPERS.org</u> • E-mail: <u>legislative@NCPERS.org</u>